

Welcome to your Consumer Direct Care Network Tennessee's (CDTN) Person Supported Binder

At CDTN, one of our goals is to ensure you have all you need to be a successful employer. We've created this Member Binder as a tool to help you understand:

- The Self-Direction program.
- Your role in the program.
- The roles of your DIDD Case Manager, and CDTN's Support Broker and Customer Service Staff.

Sometimes your employee may need to see the payroll schedule or CareAttend/EVV Quick Guide. Or you may need to reference the Consumer Direction Handbook or need to know who to call in a specific situation. All that and more is included in this binder! Feel free to add to it any new information you may receive from CDTN.

CONTENTS

Cover Sheet

"Who to Call?" Sheet

Consumer Direction Handbook Daily Notes Consumer Direction Member Training

- Medicaid Fraud, Waste and Abuse Identification and Reportable Event Training
- Roles and Responsibilities
- Electronic Visit Verification (EVV)Compliance Training

EOR Forms

- Worker Training Record
- Personal Profile
- Person Supported Outcomes
- Daily Log
- Transportation Log



Consumer/Self-Direction Questions - Who Do I Call?

Call Consumer Direct Care Network at Request check stop payments Ask about worker Direct Deposit enrollment & status Change worker payment preferences Request for paper mailing to be sent (paystubs) Reset a Portal or CareAttend username or password for either members or providers Identify timesheet payment amount(s), assist with review in CareAttend Inquire about an "online error" preventing a timesheet from being submitted Inquire about any technical issues preventing a timesheet from being submitted via CareAttend W-2 information Verification of Employment General EVV questions Report issues with CareAttend or DirectMyCare web portal

Call your Directly assist workers to enroll in a Self-Directed/Consumer Directed Program **Supports Broker** Provide instruction and training on EVV timesheets to members and workers Provide instruction and training on the CareAttend mobile application Explain what timesheet pend messages are and what they mean Answer questions about the Program rules or how the Program works Explain the PCSP/ISP, authorizations, and budget • Check on the status of a worker's enrollment packet Schedule or ask about home visits to provide further assistance Request guidance in how to locate a new employee Report an instance or allegation of abuse, neglect, exploitation or fraud Report a worker termination of employment • Report a change in unpaid care or natural supports, if it impacts personal care needs Inquire about pay rates Identify timesheet payment amount(s) Inquire about the status of submitted timesheets Enroll a new worker • Report status changes, including the beginning or end of hospitalizations or vacations that are out of state Change worker payment preferences Inquire about any technical issues preventing a timesheet from being submitted via CareAttend

Call your MCO Support Coordinator, Care Coordinator, or DIDD Case Manager

- Ask general questions about the Program
- ◆ To make changes to your PCSP/ISP
- Changes in your Medicaid Status
- Changes in program eligibility
- Change in member address
- Change Authorized Representatives



Self Determination Waiver Program (SDWP) Worker Training



1

Agenda

- * Overview of the Self Determination Waiver Program (SDWP) and self-direction
- * The roles and responsibilities within the program and Consumer Direct Tennessee (CDTN)
- Supporting children and adults with intellectual disabilities and children under age six with developmental delay
- Self-Direction of Healthcare Tasks
- Universal precautions and bloodborne pathogens
- Reporting Requirements













SDWP Overview

Consistent with the special terms and conditions for the State's approved 1115 demonstration and the June 2015 guidance issued by the U.S. Centers for Medicare & Medicaid Services (CMS), Tennessee utilizes tiered standards in its Home- and Community-Based Services (HCBS) programs, working to ensure minimum compliance across settings in its Section 1915(c) waivers while closing all new enrollment into these waivers and directing all new HCBS enrollment into the Employment and Community First CHOICES program.



Λ

SDWP Overview

The Tennessee Self-Determination Waiver remains available to Tennessee residents in the target population already enrolled in the waiver who:

- Meet TennCare ICF/IID level of care criteria and financial eligibility criteria and have a pre-admission evaluation approved by TennCare
- Have been assessed and found to have an intellectual disability manifested before age
 18 or have a developmental disability
- * Do not require residential waiver services and have an established residence



5

Self Direction

- Participants enrolled in the SDWP can choose self direction
- The Self-Determination Waiver does not include residential services such as supported living except for Semi-Independent Living services
- SDWP offers three service options:
 - Personal Assistance
 - Transportation
 - * Respite -- including daily, hourly, and Federal Medical Assistance Percentage (FMAP)



Personal Assistance

- * Designed to assist and individual with a disability to perform daily activities of living
- * May be provided outside of the home if the outcomes are consistent with member's PCSP
- Services that are covered include the following:
 - * Eating, toileting, personal hygiene and grooming
 - * Training to individuals who choose to learn how to provide some of the services



7

Transportation

- . Helps the member get around the community
- Allow members to engage in typical day-to-day, non-medical activities
- When possible, family, neighbors, co-workers, carpools, or friends are utilized to provide this assistance without charge



Respite

- Offered as needed for caregiver relief
- * Only applies for routine family or other caregivers that are not paid to support the member
- * Can be up to 216 hours per member per calendar year



C



DIDD Case Manager

- Meeting with the member to identify needs
- * Educating the member on SDWP
- Working with the member to develop a Person-Centered Support Plan (PCSP)
- Completing the Risk Assessment and Risk Agreement
- * Ensuring the consumer direction backup plan meets the member's needs



11

DIDD Case Manager

- · Authorizing individual budgeted services
- Monitoring service provision for quality and appropriateness
- Receiving and reviewing all reports submitted by Consumer Direct Tennessee (CDTN) and the Supports Broker
- * Maintaining monthly phone contact and completing face-to-face home visits
- * Assisting members and representatives in understanding individual services
- Ensuring the PCSP stays up-to-date



Supports Broker

- Assigned by CDTN
- Provides training and support to members and representatives on:
 - Understanding the program
 - Fulfilling the responsibilities of being an employer
 - * Scheduling, training, and supervising consumer directed workers
 - Aiding in developing the initial backup plan



1

13

Supports Broker

- Provides training and support on (continued)
 - * Annual fraud, waste and abuse prevention, identification, and reporting training
 - · Reportable events reporting training
 - * Electronic Visit Verification (EVV) and the CareAttend app
- Processes all member and worker paperwork
- Tracks First Aid and CPR certifications



Consumer Direct Tennessee (CDTN)

- Provides training and support to workers
- Serves as the Fiscal Management Agent
- Pays workers on behalf of the program members
- Withholds and deposits taxes and files tax and labor reports
- * Ensuring the consumer direction backup plan meets the member's needs
- Provides regular reporting on authorized units
- Responds to questions from members, representatives and workers



15

Consumer Direct Tennessee (CDTN)

* The CDTN website is available to assist with many other questions and concerns at:

www.ConsumerDirectTN.com



Member

- * Finding, interviewing, hiring and firing workers
- Determining worker duties and developing job descriptions
- Training workers to provide personalized support
- Scheduling and supervising workers
- * Ensuring there are enough workers hired to provide necessary support
- . Ensuring the worker enters time, and approving the hours submitted



1

17

Member

- * Ensuring that no worker provides more that 40 hours of support per week
- Managing services
- Evaluating worker performance
- Setting wages
- * Reviewing and ensuring proper documentation for services provided
- Developing and implementing the backup plan





Dignity of Choice

- The right of a person to make an informed decision to engage in experiences which are necessary for personal growth
- The occurrence and reporting of a Reportable Event does not necessarily mean that anyone should have done something differently to prevent the Reportable Event
- SDWP is designed to encourage members to pursue and achieve their goals, which can mean taking informed, reasonable risks



Reporting

- As a worker in a TennCare program, you are required to report any instances of Medicaid fraud and abuse, as well as the abuse, neglect, or exploitation of a member
- * Reportable events are separated into Tier One and Tier Two events, with other events that also need to be reported.
- * Any reportable event needs to be reported via a Reportable Event Form (REF) on the DIDD website to CDTN within four hours.



2

21

Tier One Events

Tier One events include:

- Alleged emotional or psychological abuse when medical intervention or treatment is necessary
- Alleged exploitation exceeding \$1000
- Alleged neglect which requires medical intervention or treatment and all neglect that is potentially felonious in nature when there is not an injury



Tier One Events

Tier One events include:

- * Alleged physical abuse when medical intervention or treatment is necessary
- Alleged sexual abuse
 - Excluding when an exception is granted by DIDD, members are required to immediately remove a worker or volunteer alleged to have acted in a manner consistent with physical or sexual abuse until DIDD has completed their investigation



23

Tier One Events

Tier One events include:

- Unexpected or unexplained death of the member
- Serious injury of an unknown cause
- Suspicious injury in which abuse or neglect is suspected and requires medical intervention or treatment

If the member you are caring for is at immediate risk, please dial 911



Reporting Tier One Events

Tier One Reportable Events must be reported no later than four hours after the occurrence or discovery of the event and be reported to DIDD's Abuse Hotline (1-888-633-1313), Adult Protective Services (APS), Department of Children's Services (DCS) or law enforcement as required by law. Report the event to CDTN, the Supports Broker, or online to DIDD using the REF Submission Link



2

25

Reporting Tier One Events

If a Tier One Reportable Event, or any other event, poses an immediate threat to the health and safety of a member, workers are required to remain with the member until the threat is removed or the member receives needed medical treatment, if appropriate.

All abuse, neglect, and exploitation events also must be reported to Adult Protective Services (APS) or the Department of Children's Services (DCS) within four hours.



APS and DCS Reporting

To contact Adult or Child Protective Services regarding an event, use their toll-free number:

1-888-277-8366 for APS, or 1-877-237-0004 for DCS

Additionally, local offices can be reached with these phone numbers

- * Knoxville 1-865-594-5685 for APS, or 1-865-329-8879 for DCS
- * Chattanooga 1-423-634-6624 for APS, or 1-423-296-1234 for DCS
- Nashville 1-615-532-3491 for APS, or 1-615-360-4320 for DCS
- * Memphis 1-901-320-7220 for APS, or 1-901-578-4001 for DCS



27

APS and DCS Reporting

Callers will need to provide:

- Name of the member
- Address
- Age
- Phone Number
- Specifics of the reportable event



Tier Two Events

- Must be reported to DIDD investigation within one business day
- Report the event to CDTN, the Supports Broker, or online to DIDD using the REF Submission Link



2

29

Tier Two Events

Tier Two events include:

- Alleged emotional or psychological abuse when no medical intervention or treatment is necessary, crisis intervention is not required, and the member is not at continued risk
- Alleged exploitation valued between \$250 and \$1000
- Alleged neglect when no medical intervention or treatment is necessary, and the member is not at continued risk of serious harm



Tier Two Events

Tier Two events include:

- Alleged physical abuse when no medical intervention or treatment is necessary, and the member is not at continued risk of serious harm
 - CDTN, after seeking the member's preference, shall determine at their discretion and in accordance with their policy whether to remove a worker or volunteer named in a Tier Two reportable event from any or all direct support until DIDD has completed their investigation



31

Tier Two Events

Tier Two events include:

 Suspicious injury in which abuse or neglect is suspected but does not require medical treatment or intervention.



Other Reportable Events

- Additional reportable events and interventions, which are not related to abuse, neglect, or exploitation, should also be reported using the REF
- Report the event to CDTN, the Supports Broker, or online to DIDD using the REF Submission Link



3

33

Other Reportable Events

Other reportable events include:

- * Administration of routine psychotropic medication without consent
- Emergency situations including fire, flooding and serious property damage that result in harm or risk of harm to the member
- · Fall with injury minor or major
- Medication variance or omission
- The member goes missing for greater than one hour



Other Reportable Events

Other reportable events include:

- * Failure to implement emergency backup plans
- Unsafe environment
- Vehicle accident minor or serious
- Victim of fire
- Required use of a behavior safety intervention or restrictive behavioral procedure that is not captured as an appropriate response in the PCSP



35

Reporting Requirements

- * CDTN must immediately report all instances of suspected abuse, neglect, and exploitation
- All reportable events occurring during the provision of HCBS services by a CDTN employee must be reported following REF reporting guidelines and copied to the member within the required timeframe



Reporting Requirements

- * If a representative is alleged to have committed abuse, neglect, or exploitation:
 - They are removed from representative capacity during the investigation
 - During the removal, participation in the program is suspended unless another representative can be identified within five days
 - If the allegations are unsubstantiated, participation will be reinstated
 - If the allegations are substantiated, CDTN and DIDD will work with the person to identify



3

37

Abuse, Neglect, and Exploitation

Abuse is defined as, "The knowing infliction of injury, unreasonable confinement, intimidation, or punishment with resulting physical harm, pain, or mental anguish"

Some examples of abuse may be:

- The member is over-medicated or over-sedated
- * A worker hits the member
- * A worker yells at a member to hurry up or do things differently



Abuse, Neglect, and Exploitation

Neglect is defined as, "A failure to provide goods or services necessary to avoid physical harm, mental anguish, or mental illness, which results in injury or probable risk of serious harm." Some examples of neglect may be:

- * The member becomes dehydrated because a worker is not tending to their basic needs
- * A worker does not keep the member's personal dwelling free from hazards
- A worker leaves a member with balance problems alone in the bathroom



39

Abuse, Neglect, and Exploitation

Exploitation is defined as, "The deliberate misplacement, misappropriation, or wrongful, temporary, or permanent use of belongings or money with or without consent."

Some examples of exploitation may be:

- * A worker reads or withholds the member's mail
- A worker has the member make purchases for them and does not repay the member
- A worker uses their relationship with the member to manipulate items from them, including jewelry, money, or other valuable personal belongings



Fraud, Waste and Abuse of Medicaid Funds

There are different types of misuse of Medicaid funds that you should be aware of:

- * Fraud is using Medicaid funds to pay for something that is not allowed on purpose
- * Waste is overusing, underusing, or misusing funds without knowing
- Abuse is behavior that results in Medicaid funds being used incorrectly or unnecessarily

The main difference between fraud and abuse is intent. There can be consequences, even if it was not done on purpose, including fines, disenrollment from the program, or jail.



41

41

Fraud, Waste and Abuse of Medicaid Funds

Fraud by a worker includes, but is not limited to:

- . Being paid for care that the employee did not or is not allowed to provide
- Misrepresenting the hours worked/falsifying timesheets
- Using someone else's identity to work
- Helping someone else commit fraud



Fraud, Waste and Abuse of Medicaid Funds

Fraud by a member includes, but is not limited to:

- * Allowing a worker to clock in and clock out for work without providing care
- Asking a worker to provide support or services to family members, or perform duties not outlined in the plan of care
- * Receiving more units or hours of service than needed
- * Approving worker time with the member is hospitalized or in a skilled nursing facility



43

Fraud, Waste and Abuse of Medicaid Funds

All program members, representatives, family members, workers, Supports Brokers, and Nurse Care Managers/DIDD Case Managers are responsible for reporting Medicaid fraud, waste, and abuse.

If you learn about fraud being committed you can report it to CDTN, the Supports Broker, or online.



Fraud, Waste and Abuse of Medicaid Funds

To report fraud and abuse online:

- · Go to www.tn.gov/finance/fa-oig
- Click on "Report Fraud" on the left hand side of the page

You can also call the following numbers to report fraud or abuse:

- * Office of the Inspector General (OIG) 1-800-433-3982
- * Tennessee Bureau of Investigation (TBI) 1-800-433-5454



45






How To Approve a Shift

Once the worker ends their shift on the device, you will need to approve the shift. Follow these steps:

- 1. Review the **Service Details** (Fig. 01).
- 2. In the **Signature** section, tap inside the signature box (Fig. 02).
- **3.** You may turn the device sideways to have a larger signature box (Fig. 03).
- **4.** When you are finished signing, select the **Submit** button (Fig. 04).
- **5.** You have now successfully approved the shift and can return the device to the Worker (Fig. 05).





(L) 1h 9m

Fig. 01

Fig. 02

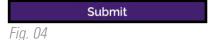
Total Time

Signature

You are signing as John Doe



Fig. 03



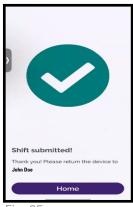


Fig. 05



DirectMyCare Web Portal Activation

RESET YOUR PASSWORD

- **1.** From the DirectMyCare sign-in screen, select "Forgot your Password?" (Fig. 01).
- 2. On the next screen, enter your email address and select "Send Verification Code" (Fig. 02)

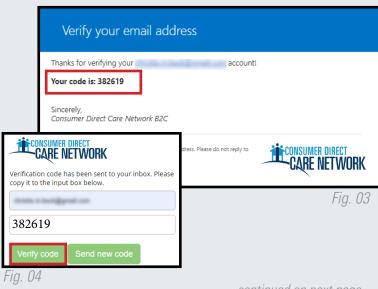


Fig. 01



ENTER VERIFICATION CODE

- 3. Open a new browser window and check your email for the verification code. The email will come from "Microsoft on behalf of Consumer Direct Care Network B2C" (Fig. 03).
- **4. Return to the registration page** and enter the code from your email into the verification box.
 - Select "Verify Code" (Fig. 04).
 - * If you need a new verification code, click "Send new code."
- **5.** Select "Continue."



continued on next page

CREATE PASSWORD

- **6.** Create a **new password** and confirm it. The password must contain:
 - A minimum of 8 characters
 - Lowercase and uppercase letters
 - At least 1 numeric character
 - At least 1 special character
- 7. When finished, you will be logged into the DirectMyCare web portal.
- 8. Verify the last 4 digits of your **Social Security Number**, then select "**Continue**" (Fig. 05).
- **9.** You will get a confirmation message that you are logged into the DirectMyCare web portal. Follow the instructions in the message to continue (Fig. 06).

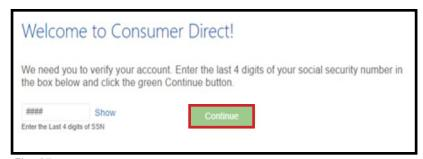


Fig. 05

Congratulations! You have successfully logged into your account.

Click this link for next steps:

www.ConsumerDirectTN.com/Next-Steps

Thank you!

Fig. 06



Approve or Reject Time in directmycare.com

If your Worker enters an exception or makes an adjustment to their shift, you can use the web portal to approve or reject their adjusted shift.

Employer of Record: Time Approval

- 1. If you are the Employer of Record, sign in to the CDCN web portal, **DirectMyCare.com**, by entering your email address and password. Click **Sign In** and you will be redirected to the dashboard.
- 2. On the dashboard, click the **Time Entry** button in the upper right of the screen and you will be redirected to the time entry approval screen.
- 3. From the dropdown, select the Worker whose time you are reviewing.
- 4. You can choose to approve one shift at a time, a row at a time, or an entire week at a time.
 - **To approve one shift,** click in a cell where time has been submitted. When you click in a cell, the cell color changes and you will see a pane on the right side of the screen. Review all information in the pane and if correct, click the **Approve** button.
 - To approve an entire row or week, click the appropriate checkbox on the left side of the grid. Click the Approve button in the lower right of the screen.
- **5.** After clicking the **Approve** button an attestation will open where you agree that shift details are true and accurate. Click **Ok** to agree that the information entered is accurate.

Employer of Record: Time Rejection

- 1. If you are the Employer of Record, sign in to the CDCN web portal, **DirectMyCare.com**, by entering your email address and password. Click **Sign In** and you will be redirected to the dashboard.
- 2. On the dashboard, click the **Time Entry** button in the upper right of the screen.
- **3.** From the dropdown, select the Worker whose time you are reviewing.
- **4.** To reject a shift, click in the cell where time has been submitted. Make sure only shifts that you want to reject are selected. When you click in the cell, the cell color changes and you will see a pane on the right side of the screen.
- **5.** Click the **Reject** button.
- **6.** The rejected shift will be returned to the Worker and marked with a red X. After a shift is rejected, it cannot be adjusted by the Worker. The Worker will need to submit a new shift.

How do I correct a shift entered from EVV?

If an attendant submitted the shift for the Employer's approval but it needs to be changed, it is important that the Employer reject the shift in the web portal. The rejected shift will be returned to the Worker. After a shift is rejected, it cannot be adjusted by the Worker. The Worker will need to delete that shift and enter a new one.

20230508

EVERY LIFE. EVERY MOMENT. EVERY DAY. www.ConsumerDirectTN.com



Employer of Record: Bi-Weekly Auth Determination

- 1. If you are the Employer of Record, sign in to the CDCN web portal, **DirectMyCare.com**, by entering your email address and password. Click **Sign In** and you will be redirected to the dashboard.
- 2. On the My Dashboard page, select the user you would like to review time for. Under the participants tab, click **More** next to the participants name.
- 3. On the user profile page, select the green **Summary Reports** button.
- 4. Within the Summary Report, determine your remaining utilization by looking at the **Remaining** column (Fig. 01).
- **5.** Return to the My Dashboard page, and total the amount of hours in the **Time Spent** column to ensure that it is within your biweekly authorization parameters. Note: your bi-weekly authorization parameters are provided by your Supports Broker. Contact them directly if you are unsure of time you are allowed to approve bi-weekly (Fig. 02).
- **6.** To determine how much time you have already approved for a specific bi-weekly reporting period, select the **Time Entry** button on the My Dashboard page.
- **7.** Use the arrows next to the calendar icon to switch between the weeks in the reporting period to determine time that has already been submitted and time that is still pending approval.
- **8.** Time entries preceded by a green thumbs up icon (Ready to be Paid) are included in the **Processing to be Billed** column on the **Summary Report** whereas submitted hours are not.
- **9.** The **Total Hours** column shows you what has been approved and what is still pending approval. Use this information to determine if additional time approval will put you over your allowed authorization limits (Fig. 03).



Fig. 01



Fig. 02

	Thurs 10/21							Total Inc.
Attendant	4 ±	4 ±	4 🛨	4 ±	55 ±	4.5 🙏		26.00
Attendant								0.00
Respile								0.00
Regite								0.00
	4.00	4.00	4.00	4.00	5.50	4.50	0.00	26.00
		Week 2 (Od	(28 - Nov 08)					
Servico Codo	Thurs 10/20	Fn 10/29	SM 1970	9un 1001	Won 11/1	Lio 11/2	With bow	lota lire.
Attendant								0.00
Attendant								0.00
Recate								0.00
Roqile								0.00
	0.00	0.00	0.00	0.00	0.00	0.00	0.00	0.00

Fig. 03



Workers will need to complete the IVR Registration form found on the CDTN website for each Member.

Locating your User ID

1. Sign into the DirectMyCare web portal from the CDTN website.



2. Select your name in the top right corner to view your profile.



Creating your PIN

- 1. Using your phone number, call into the IVR system (Fig. 01).
- 2. When prompted, enter your **User ID** followed by the **pound sign (#)**.
 - → If # is not entered, system will say "invalid entry."
- 3. When prompted, choose a 6-digit PIN
- **4.** The system will read your PIN back to you:
 - Press 1 to keep and use this PIN.
 - Press 2 to create a new PIN.

Changing your PIN

- 1. Using your phone number, call into the IVR system (Fig. 01).
- 2. When prompted, enter your **User ID** followed by the **pound sign (#)**.
 - → If # is not entered, system will say "invalid entry."
- 3. When prompted, press * to change your PIN.
- 4. Choose your **new 6-digit PIN**.
- **5.** The system will read your PIN back to you:
 - Press 1 to keep and use this PIN.
 - Press 2 to create a new PIN.

3. Your Person ID is your User ID for the IVR.



IVR: English: **877-532-8537**

Spanish: **855-581-0509**

Fig. 01

20230526 continued on next page

Troubleshooting

User ID is Invalid

If the caller does not enter # sign after User ID, they will get a "User ID is invalid" message.

No Options Given to Record Time

If the IVR system does not recognize the phone number you are calling from, it will ask for your User ID and PIN. However, you will not hear options to record time or advance in the IVR system. IVR requires you to use the Member's landline phone that is on file with CDTN. If the member needs to update their phone number, they will need to contact CDTN or their Supports Broker.

IVR System Options

The options in the IVR system are as follows:

- "To record a timesheet entry, press ONE" this is for Workers who want to record an EVV compliant IVR shift.
- "To record a fob entry, press TWO" this is for Workers who want to record an EVV compliant fob shift.

I Don't Remember My PIN

Caller must use 6-digit PIN, followed by #. If forgotten, change your PIN by selecting *key after entering your User ID.

When will Consumer Direction Services Start?

- When will your worker start working? How will you know?
 - When CDTN has received and processed all the member's paperwork, all the worker(s) paperwork, the worker(s) background check has come back as passed, and FA/CPR certs have been received; CDTN sends notice to the MCO that the member is ready to being services.
- The MCO will then give an authorized date for services to start.
- Your Support Broker will call you and your worker with this start date.
- What's your worker's schedule?
 - You have recommended number hours of care per week based on the Person Centered Support Plan. As the employer, you can determine when your worker works based on your needs and the amount of hours authorized on your plan of care.
- How will your worker be paid?
 - o Payroll is bi-weekly, please reference payroll calendar
 - CDTN must have valid authorizations from the MCO and an approved timesheet from the employer in order to pay the worker.
 - Timesheets are completed using CDTN's Electronic Visit Verification technology called CareAttend.





The Tennessee Department of Disability and Aging (DDA) Acceptable CPR & First Aid Certifying Entities

DDA accepts CPR and First Aid Certifying Entities based on the following requirements:

- 1. The training program must follow national standards. It must comply with the same guidelines used by the American Heart Association (AHA) and American Red Cross (ARC) for course development.
- 2. A hands-on performance of basic first aid and CPR skills is required. It will be evaluated in person by an authorized instructor. Online skills test will not be accepted.
- 3. TN-issued RN, LPN, CNA, or EMT licenses will fulfill the First Aid requirements. But a CPR certification will still need to be completed.

Below is the list of CPR and First Aid Certifying Entities currently accepted by DDA:

- American Health and Safety Council
- American Safety and Health Institute (ASHI)
- American Heart Association (AHA)
- AHA Heart Saver including AHA Heartsaver for K-12 Schools
- Child CPR AED
- American Heart Saver
- American Red Cross (ARC)
- EMS Safety Services
- First Responder
- First Response Safety Training
- Health and Safety Institute (HSI)
- Life Aid Medical and Heart Rhythm CPR Training
- Medic First
- MTN Provider Certificates/Cards
- Military Training Network
- Cardiac and Trauma Life Support
- Nashville First Aid and CPR
- National Safety Council (NSC)
- NCS and Walden Security
- Tennessee Department of Children's services and HARMONY FAMILY CENTER
- PATH CPR and FIRST AID
- Waterdogs Scuba and Safety

Employer of Record Documents ... IRS Form SS-4

- This is a one-page form. You are asked to review, sign and date the form.
- This form tells the IRS that you are going to be an employer. After CDTN submits this form, the IRS will assign you an Employer Identification Number. This is what the IRS uses to identify employers when filing tax returns and depositing withholding taxes.
- We have entered CDTN's address in lines 4a and 4b so that IRS paperwork relating to this program will not be sent to your home it will come to us instead.

Form	55	-4 A	plication for use by employers, co vernment agencies, in	morations,	er ru partne	rships, t	rusts,	estates, chur	ches,	OMB No. 1545-0003 EIN
	Decembe		vernment agencies, In Go to www.irs.gov/Fo	dian tribal er	ntities,	certain	individ	luals, and oth	ions.)	
Depar	rtment of the		e separate instruction	s for each li	ine.	- Keep a	сору	for your reco	rds.	
\neg			(or individual) for whor	n the EIN is b	oing re	quested				
				ICSR						
خٍ	2 Tro	ade name of busin	ness (if different from na)	3 Exc	outor,	administrator,	trustee,	"care of" name
ē										
5	4a Ma	ailing address (roo	m, apt., suite no. and s	treet, or P.O.	box)	5a Str	eet add	ress (if differe	int) (Don'	t enter a P.O. box.)
Ξ			irect Way, Suite 303							
ā	4b Ci	ty, state, and ZIP	code (if foreign, see ins	tructions)		5b City	y, state	, and ZIP cod	a (if forei	gn, see instructions)
8		tissoula, MT 59								
Type or print clearly.	6 Co	unty and state w	here principal business	is located						
F.										
	7a Na	me of responsible	e party				7Ь	SSN, ITIN, or	EIN	
\perp										
8a			imited liability company			_				he number of
_						√ No				▶ 0
80			C organized in the Unit							□Yes ☑No
9a			ly one box). Caution: If	Ba is "Yes,"	see the	instruct	_			
		le proprietor (SSN	9					state (SSN of		9
		rtnership	and the second s					an administra		
	_		orm number to be filed)					rust (TIN of gr		State/local at
		rsonal service cor	poration introlled organization					ilitary/Nationa amers' cooper		State/local government Federal government
	_		nization (specify) >				B		ativo	Indian tribal governments/enterprise
		her (specify) 🕨 🖡							Y 10	SEN) if any >
9h			e state or foreign count	ny fif	State		Group	Exemption N		country
-		ble) where incorp		3.0	Oline				ruiwigii	Country
10			eck only one box)		□ Ba	nkina nu	moso	specify purpo	en) 🕨	
	_		s (specify type) >					organization (s		aw tunal 🕨
								business	p,	
	Hir	ed employees (Ch	neck the box and see lin	e 13.)	=			ocify type) ▶		
	□ Co	mpliance with IRS	withholding regulation	s				plan (specify		
	₹ Ott	her (specify) > H	CSR		_					
11	Date by	siness started or	acquired (month, day,	year). See ins	tructio	ns.	12	Closing mo	nth of acc	counting year December
							14	If you expec	t your en	ployment tax liability to be \$1,000 or
13	Highest	number of emplo	yeas expected in the n	ext 12 month	is (ente	vr −0− iff	1			year and want to file Form 944
	none). I	f no employees a	xpected, skip line 14.							orms 941 quarterly, check here. x liability generally will be \$1,000
										to pay \$5,000 or less in total wages.)
	,	Agricultural	Household	· ·	Other			If you don't	chec <u>k t</u> hi	s box, you must file Form 941 for
		0	0		0			every quarte		
15										enter date income will first be paid
			, day, year)							
16										Wholesale-agent/broker
										e Wholesale-other Retail
			anufacturing Fin					(specify) >		
17			merchandise sold, spec	inc construct	tion wo	nk done,	produ	ats produced,	or service	os provided.
	HCSR						10		4	
18			shown on line 1 ever ap	peed for and	receive	ed an Ell	47	Yes	No	
_	if "Yes,	" write previous E		arisa tha ea	al in the co	dual to a	nius 6	antikolo ETAL		configurations about the correlation of this f
T-1	-			ortre trie name	AJ INDIVI	JUST 10 F90	MAR EIG	withy s EIN and	answer o	uestions about the completion of this form.
Thir		Dosignoo's nam								Designee's telephone number (Include area co
	lanee	Mikayla Brin	B 1							406-532-8502 ext. 8
Des	3	Address and ZI		204 Mines	ulo 84	TEORN				And E22 ocea
Des	normalities of		er Direct Way, Suite ave examined this application, a					no compet and ex	emplote:	406-532-8588
				ALL TO SHA DESCRIPT	ny salawa	_				Applicant's talaphone number (include area co
Under		(type or print clearly) *			Hom	e Care	Service Rec	apient	Applicant's few number feedures
Under	e and title									Applicant's fax number (include area cod
Under							District			
Under Name Signa	sture 🕨	hat and Dance	rk Reduction Act Noti		rete :	ate of -	Date≱	C-1	No. 16066	N Form SS-4 (Flav. 12-20

Employer of Record Documents ... IRS Form 2678

- This is a 1-page form. You are asked to sign and date the form in the boxes below boxes 9 and 10.
- This form tells the IRS that you are giving CDTN permission to complete tax processes on your behalf for this program.
- This form only allows us to withhold taxes from your employee's paychecks and deposit those taxes with the IRS. It does not allow CDTN access to any of your personal income tax information.

Form 2678 Empl	loyer/Payer Appoint	ment of Agent			OMB No. 1545-0748
(Rev. August 2014) Departme	ent of the Treasury — Internal Revenue	Service	_		OMB No. 1545-0748
	of employment or other with	ve an agent file returns and mai nolding taxes or if you want to	ke	For IRS use:	
		est approval, complete Parts 1 ave the agent complete Part 3 a	and		
for filing Form 2678 o	n page 3.	ove your request. See the instruc			
complete all three pa	rts. In this case, only one sign	to revoke an existing appointme ature is required.	int,		
Part 1: Thy you are f	iling this		_		
	it an agent for tax reporting, de an existing appointment.	positing, and paying.			
Part 2: mployer or P	Payer Information: Complete t	this part if you want to appoint a	an agent	or revoke an a	ppointment.
1 Employer identific	ation number (EIN) -				
2 Employer's or pay (not your trade nar	er's name me)				
3 Trade name (if any	y)				
4 Address					
		Number Street			Suite or room number
		City State ZIP code			
			countyForeig	gn postal code	
	ou want to appoint an agent o	Foreign country nameForeign province/o	er	For ALL mployees/	For SOME employees/
appointment to fi	le. (Check all that apply.)	Foreign country nameForeign province/cor revoke the agent's	er	For ALL	
Form 940, 940-PR	le. (Check all that apply.) R (Employer's Annual Federal Ur	Foreign country nameForeign provincials or revoke the agent's nemployment (FUTA) Tax Return)	er	For ALL mployees/	employees/
Form 940, 940-PR Form 941, 941-PR	ile. (Check all that apply.) (Employer's Annual Federal Ut,), 941-SS (Employer's QUARTE	Foreign country nameForeign provincials or revoke the agent's nemployment (FUTA) Tax Return)	paye	For ALL mployees/	employees/
Form 940, 940-PR Form 941, 941-PR Form 943, 943-PR Form 944, 944(SP)	ile. (Check all that apply.) I (Employer's Annual Federal Ut I, 941-SS (Employer's QUARTE (Employer's Annual Federal Ta) I (Employer's ANNUAL Federal	Foreign country nameForeign provinca/cor revoke the agent's nemployment (FUTA) Tax Return) RILY Federal Tax Return) C Return for Agricultural Employee Tax Return)	paye	For ALL mployees/	employees/
Form 940, 940-PR Form 941, 941-PR Form 943, 943-PR Form 944, 944(SP Form 945 (Annual	ile. (Check all that apply.) (Employer's Annual Federal Ut (, 941-SS (Employer's QUARTE (Employer's Annual Federal Ta (Employer's Annual Federal Ta (Employer's ANNUAL Federal Return of Withheld Federal Inc.	Foreign country nameForeign province/cor revoke the agent's nemployment (FUTA) Tax Return) RILY Federal Tax Return) (Return for Agricultural Employee Tax Return) ome Tax)	paye	For ALL mployees/	employees/
Form 940, 940-PR Form 941, 941-PR Form 943, 943-PR Form 944, 944(SP) Form 945 (Annual Form CT-1 (Emplo	ile. (Check all that apply.) (Employer's Annual Federal Ut., 941-SS (Employer's QUARTE (Employer's Annual Federal Ta), (Employer's Annual Federal Ta), (Employer's ANNUAL Federal Return of Withheld Federal Incoyer's Annual Railroad Retireme	Foreign country nameForeign province/cor revoke the agent's nemployment (FUTA) Tax Return) RiLY Federal Tax Return) (Return for Agricultural Employee Tax Return) ome Tax) nt Tax Return)	paye	For ALL mployees/	employees/
appointment to fill Form 940, 940-PR Form 941, 941-PR Form 943, 943-PR Form 945 (Annual Form CT-2 (Emplo *Generally you car	ile. (Check all that apply.) (Employer's Annual Federal Ut, 941-58 (Employer's QUARTE (Employer's Annual Federal Tay) (Employer's Annual Federal Tay) (Employer's Annual Return of Withheld Federal Incoyer's Annual Railroad Retireme type Representative's Quarterly unot appoint an agent to report.	Foreign country nameForeign provinca/cor revoke the agent's memployment (FUTA) Tax Return) RILY Federal Tax Return) Return for Agricultural Employee Tax Return) ome Tax) int Tax Return) Railroad Tax Return) deposit, and pay tax reported or	paye s)	For ALL mployees/ es/payments	employees/ payees/payments
appointment to fi Form 940, 940-PR Form 941, 941-PR Form 943, 943-PR Form 945 (Annual Form CT-1 (Emplo Form CT-2 (Emplo *Generally you car Unemployment (F	ile. (Check all that apply.) (Employer's Annual Federal Ut., 941-SS (Employer's QUARTE (Employer's Annual Federal Tail (Employer's ANNUAL, Federal Return of Withheld Federal Inciper's Annual Railroad Retireme yee Representative's Quarterly annot appoint an agent to report. "UTA) Tax Return, unless you a	Foreign country nameForeign province/cor revoke the agent's memployment (FUTA) Tax Return) RiLY Federal Tax Return) (Return for Agricultural Employee Tax Return) ome Tax) int Tax Return) Railroad Tax Return)	paye	For ALL mployees/ es/payments	employees/ payees/payments
appointment to fil Form 940, 940-PR Form 941, 941-PR Form 943, 943-PR Form 945 (Annual Form CT-1 (Emplo Form CT-2 (Emplo "Generally you car Unemployment (F Check here is tax for you. S I am authorizing th appointment, inclu- reporting agent or deposits and payn	ile. (Check all that apply.) (Employer's Annual Federal Ut., 941-58; (Employer's QUARTE (Employer's ANNUAL Federal Tot) (Employer's ANNUAL Federal Tot) (Employer's ANNUAL Federal Inc.) (Percent of Withheld Federal Inc.) (Percent I	Foreign country nameForeign provincials or revoke the agent's nemployment (FUTA) Tax Return) RLY Federal Tax Return) a Return for Agricultural Employee Tax Return) ome Tax) on tax Return) and Tax Return) allowed Tax Return) deposit, and pay tax reported or re a home care service recipient.	payer payer s) n Form 94 t the agen gent relati y contract d by this a tital tax inf	For ALL mployees/ ees/payments	employees/payments payees/payments connual Federal cosit, and pay FUTA rity granted under this ty, such as a to make any required employee/payer and
appointment to fil Form 940, 940-PR Form 941, 941-PR Form 943, 943-PR Form 945 (Annual Form CT-2 (Emplo Form CT-2 (Emplo Generally you car Unemployment (F Check here it tax for you. S I am authorizing th appointment, inclu- reporting agent or deposits and payn agent to such thiru- payer remain liable	ile. (Check all that apply.) (Employer's Annual Federal Ut., 941-58; (Employer's QUARTE (Employer's ANNUAL Federal Tot) (Employer's ANNUAL Federal Tot) (Employer's ANNUAL Federal Inc.) (Percent of Withheld Federal Inc.) (Percent I	Foreign country nameForeign provinculor revoke the agent's revoke the agent's mempioyment (FUTA) Tax Return) RILY Federal Tax Return) Cax Return for Agricultural Employee Tax Return) ome Tax) int Tax Return) Railroad Tax Return), deposit, and pay tax reported or re a home care service recipient, ecipient, and you want to appoint infidential tax information to the agocess Form 2678. The agent may prepare or file the returns covered to the IRS to disclose confidential that information to the agocess Form 2678. The agent may	er payer s) h Form 94 t the agen gent relatify contract d by this a tial tax inflits and pa	For ALL mployees/ ees/payments	employees/payments payees/payments connual Federal cosit, and pay FUTA rity granted under this ty, such as a to make any required employee/payer and
appointment to fill Form 940, 940-PR Form 941, 941-PR Form 943, 943-PR Form 944, 944(SP) Form 945 (Annual Form CT-1 (Emplo Generally you car Unemployment (F Check here it tax for you. S I am authorizing th appointment, inclu reporting agent or deposits and payn agent to such thirc payer remain liable Sign your	ile. (Check all that apply.) (Employer's Annual Federal Ut., 941-58; (Employer's QUARTE (Employer's ANNUAL Federal Tot) (Employer's ANNUAL Federal Tot) (Employer's ANNUAL Federal Inc.) (Percent of Withheld Federal Inc.) (Percent I	Foreign country nameForeign provincials or revoke the agent's revoke the agent ax Return) Return for Agricultural Employee Tax Return) return for Agricultural Employee Tax Return) return for Tax Return) return for a home care service recipient, and you want to appoint recipient, and you want to appoint refidential tax information to the agroess Form 2678. The agent may prepare or file the returns covered to the returns or make the deposition of the returns or make the returns or make the deposition of the returns or make the ret	payers in Form 94 the agent relation of the transport of	For ALL mployees/ ees/payments	employees/payments payees/payments connual Federal cosit, and pay FUTA rity granted under this ty, such as a to make any required employee/payer and
appointment to fil Form 940, 940-PR Form 941, 941-PR Form 943, 943-PR Form 945 (Annual Form CT-2 (Emplo Form CT-2 (Emplo Generally you car Unemployment (F Check here it tax for you. S I am authorizing th appointment, inclu- reporting agent or deposits and payn agent to such thiru- payer remain liable	ile. (Check all that apply.) (Employer's Annual Federal Ut., 941-58; (Employer's QUARTE (Employer's ANNUAL Federal Tot) (Employer's ANNUAL Federal Tot) (Employer's ANNUAL Federal Inc.) (Percent of Withheld Federal Inc.) (Percent I	Foreign country nameForeign province/cor revoke the agent's memployment (FUTA) Tax Return) RILY Federal Tax Return) (Return for Agricultural Employee Tax Return) ome Tax) In all Tax Return) (Ageosit, and pay tax reported or re a home care service recipient, secipient, and you want to appoint infidential tax information to the ay ocess Form 2678. The agent may prepare or file the returns covere orize the IRS to disclose confident let the returns or make the deposit	payers in Form 94 the agent relation of the transport of	For ALL mployees/ ees/payments	employees/payments payees/payments connual Federal cosit, and pay FUTA rity granted under this ty, such as a to make any required employee/payer and
appointment to fill Form 940, 940-PR Form 941, 941-PR Form 943, 943-PR Form 944, 944(SP) Form 945 (Annual Form CT-1 (Emplo Generally you car Unemployment (F Check here it tax for you. S I am authorizing th appointment, inclu reporting agent or deposits and payn agent to such thirc payer remain liable Sign your	ile. (Check all that apply.) (Employer's Annual Federal Ut., 941-58; (Employer's QUARTE (Employer's ANNUAL Federal Tot) (Employer's ANNUAL Federal Tot) (Employer's ANNUAL Federal Inc.) (Percent of Withheld Federal Inc.) (Percent I	Foreign country nameForeign provincials or revoke the agent's revoke the agent ax Return) Rel.Y Federal Tax Return) Creat nor Agricultural Employee Tax Return) Reliroad Tax Return) Reliroad Tax Return) deposit, and pay tax reported or re a home care service recipient, ecipient, and you want to appoint infidential tax information to the agreement, and you want to appoint oness Form 2678. The agent may prepare or file the returns covered to the IRS to disclose confidential tax information to the agreement of the returns covered to the IRS to disclose confidential tax information to the agreement of the returns covered the IRS to disclose confidential tax information to the agreement of the returns covered the returns or make the deposition of the returns of the returns or make the deposition of the returns of the returns or make the deposition of the returns of the retur	n Form 94 t the agen gent relati y contract d by this a tital tax inf	For ALL mployees/ ees/payments	employees/payments payees/payments connual Federal cosit, and pay FUTA rity granted under this ty, such as a to make any required employee/payer and

Employer of Record Documents...Tennessee Form LB-0927

- This is a 1-page form. You are asked to sign and date at the bottom of the first page.
- This form tells the Tennessee Department of Labor and Workforce Development that you have authorized CDTN to represent you in matters of state unemployment insurance.
- This form establishes CDTN as the mailing address on your employer account.

			*			
		Department of Labor a Employe 220 French Lan	of Tennessee and Workforce Deve or Services Unit ding Drive, Floor 3- messee 37243-1002	В		
		DECLARATION O	F REPRESE	NTATIVE		
This is to certi	fy that (Repr	esentative): Consumer Di	irect For Tenne	ssee as Fisc	al Agent	
Located at: 1	00 Consum	er Direct Way, Suite 304			- 27	
City: Missou	ıla	March 7 of the Boll March 1 has been	State: MT	Zip Code:	59808	
Phone: 406.5	32.8502 ex	t 8 F	ax: 406.532.85	88		
is authorized t	o represent (Employer):				
Employer	's Federal En	uployer Identification Numb	oer:		Applied For	
Employer'	's Tennessee	Employer Account Number			Applied For	
before the Ten	messee Depa	rtment of Labor and Workfo	orce Developme	at (TDLWD)	for the item(s)	checked below:
*Benefit Charge	terly Premius Managemen	ting and filing m and Wage Reports t includes receiving and respon	ading to any time	ensitive reque	harge managem st(s) for separati	on information ar
*Benefit Charge notice(s) of clai filing appeals as Summaries of b	e Managemen im filed and, ad appearance enefits charge	ting and filing in and Wage Reports that and Wage Reports the state of the state of the state responding to any summary of in connection with those appead d are mailed to the primary ad >>>>>>>>>>>>>>>>>>>>>>>>>>>>>>>>>>>	f benefits charge als before Appeal dress of record.	ensitive reque i. It also inch Boards of the	harge managen it(s) for separation des representation IDLWD.	on information ar on for the purpos
*Benefit Charge notice(s) of clai filing appeals as Summaries of b	Management im filed and, and appearance emefits charge	ting and filing in and Wage Reports tincludes receiving and respon- responding to any summary of in connection with those appe- d are mailed to the primary ad-	f benefits charge als before Appeal dress of record. COCCCCCCCCCCCCCCCCCCCCCCCCCCCCCCCCCCC	ensitive reque i. It also inch Boards of the	harge managen it(s) for separation des representation IDLWD.	on information ar on for the purpos in accordance
*Benefit Charge notice(s) of clai filing appeals as Summaries of b This authorizat applicable law, Employer.	Management im filed and, and appearance emefits charge	ting and filing m and Wage Reports tincludes receiving and respon responding to any summary o in connection with those appe d are mailed to the primary ad >>>>>>>>>>>>>>>>>>>>>>>>>>>>>>>>>>>	f benefits charge als before Appeal dress of record. COCCCCCCCCCCCCCCCCCCCCCCCCCCCCCCCCCCC	ensitive reque i. It also inch Boards of the	harge managen it(s) for separation des representation IDLWD.	on information ar on for the purpos in accordance
*Benefit Charge notice(s) of clai filing appeals as Summaries of b This authorizat applicable law, Employer.	terly Premius Managemen im filed and, and appearance emefits charge ion superseds release to the	ting and filing m and Wage Reports tincludes receiving and respon responding to any summary o in connection with those appe d are mailed to the primary ad >>>>>>>>>>>>>>>>>>>>>>>>>>>>>>>>>>>	f benefits charge als before Appeal dress of record. COCCCCCCCCCCCCCCCCCCCCCCCCCCCCCCCCCCC	ensitive reque i. It also inch Boards of the	harge managen it(s) for separation des representation IDLWD.	on information ar on for the purpos in accordance
*Benefit Charge notice(t) of clair filing appeals as Summaries of b This authorizat applicable law, Employer. Emplo	terly Premius Managemen im filed and, and appearance emefits charge ion superseds release to the over Name: Name:	ting and filing m and Wage Reports tincludes receiving and respon responding to any summary o in connection with those appe d are mailed to the primary ad >>>>>>>>>>>>>>>>>>>>>>>>>>>>>>>>>>>	f benefits charges als before Appeal dress of record. OCCOCCOCCOCCOCCOCCOCCOCCOCCOCCOCCOCCOCC	ensitive reques i. It also inch Boards of the	harge managen it(s) for separation des representation IDLWD.	on information ar on for the purpos in accordance
*Benefit Charge notice(s) of clair filing appeals as Summaries of b This authorizat applicable law, Employer. Emplo	terly Premius Managemen im filed and, and appearance emefits charge ion superseds release to the over Name: Name:	ting and filing in and Wage Reports tincludes receiving and respon responding to any summary o in connection with those appe d are mailed to the primary and >>>>>>>>>>>>>>>>>>>>>>>>>>>>>>>>>>>>	f benefits charges als before Appeal dress of record. OCCOCCOCCOCCOCCOCCOCCOCCOCCOCCOCCOCCOCC	ensitive reques i. It also inch Boards of the	harge managen it(s) for separation des representation IDLWD.	on information ar on for the purpos in accordance
*Benefit Charge notice(s) of clair filing appeals as Summaries of b This authorizat applicable law, Employer. Employer. Mailin Required:	terly Premius Managemen im filed and, and appearance emefits charge tion superseds release to the over Name: Name: ag Address:	ting and filing in and Wage Reports t includes receiving and responseration of the conscious and responseration with those appeared are mailed to the primary administration of the conscious all similar authorizations. Representative any documentative any documentative and consumer Direct Williams and Missoula MT 59808	f benefits charges als before Appeal dress of record. OCCOCCOCCOCCOCCOCCOCCOCCOCCOCCOCCOCCOCC	ensitive reques i. It also inche Boards of the '	harge managem it(s) for separations of the separation of the sepa	on information ar on for the purpor in accordance t could release to
*Benefit Charge notice(s) of clair filing appeals as Summaries of b This authorizat applicable law, Employer. Employer. Trade Mailin	terly Premius Managemen im filed and, and appearance emefits charge tion superseds release to the over Name: Name: ag Address:	ting and filing in and Wage Reports t includes receiving and respont responding to any summary of in connection with those appead are mailed to the primary administration of the connection with those appead are mailed to the primary administration and the connection of the connecti	f benefits charges als before Appeal dress of record. OCCOCCOCCOCCOCCOCCOCCOCCOCCOCCOCCOCCOCC	ensitive reques i. It also inche Boards of the '	harge managen it(s) for separation des representation IDLWD.	on information ar on for the purpor in accordance t could release to
*Benefit Charge notice(t) of clai filing appeals as Summaries of b This authorized applicable law, Employer. Emplo Trade Mailin Required: Authorized	a Management in filed and, and appearance emefits charge emefits charge it is supersed release to the over Name: Name: ag Address: d Employer see of Signer:	ting and filing in and Wage Reports trincheds receiving and responding to any summary of in connection with those appead are mailed to the primary ad >>>>>>>>>>>>>>>>>>>>>>>>>>>>>>>>>>>	f benefits charged als before Appeal abefore Appeal these of record. OCCOCOCOCOCOCOCOCOCOCOCOCOCOCOCOCOCOC	ensitive request. It also inche Boards of the ' X suthorizes ti the Employer' Title:	harge managem it(s) for separations of the separation of the sepa	on information ar on for the purpos in accordance t could release to
*Benefit Charge notice(t) of clai filing appeals as Summaries of b This authorized applicable law, Employer. Employer. Trade Mailin Required: Authorized	terly Premius Managemen im filed and, and appearance emefits charge tion superseds release to the over Name: Name: ag Address: d Employer S Termostee I Employer S	ting and filing m and Wage Reports t includes receiving and respon responding to any summary of in connection with those appe d are mailed to the primary ad >>>>>>>>>>>>>>>>>>>>>>>>>>>>>>>>>>>>	f benefits charged als before Appeal abefore Appeal these of record. OCCOCOCOCOCOCOCOCOCOCOCOCOCOCOCOCOCOC	ensitive reques i. It also inclu Boards of the ' X sutherizes to the Employer' Title: phone:	harge managements of the separation of the separ	on information ar on for the purpos in accordance t could release to

Employer of Record Documents - Employer of Record Attestation

- This form has many pages. You are asked to sign and date at the bottom.
- This form confirms that you are agreeing to the roles and responsibilities of being an employer in the program. You must ensure there is no fraud committed.

Member Name First Employer Name First	Last:	
Employer Name	Last:	
		I
First	_	
	Last:	
This attestation sets forth the respon		of the Employer of Record (EOR). They are subject to federal and state laws
EOR. 3. Deposit employer-related tax 4. Follow all IRS and state guid 5. Obtain all proper federal and 6. Process all tax exemptions a 7. Maintain records of all: • Withholdings • Filings • Payments 8. Supply the Worker with a pa 9. Furnish the Worker with end	elines. state po nd withh ystub for of years he Progr	wers of attorney. oidings. each pay period. tatements for filing income tax returns. am budget. The Employer must watch spending and not exceed the sehalf of the Employer.
 Upon the end of this Attestat EOR Terms and Conditions 	on CDT	N will complete all required federal and state flings.
I understand I am the Empli State. In the Self-Determination W I will:	alver Pro the Mer	ecord for any Workers I hire. The Worker is not an employee of CDTN or the gram, I am not required to have workers' compensation insurance. nber's services. I know non-qualified Workers cannot be paid. I will
Passes a back Follow all state fair hi	ortlerta. required ground of ing and federal i Workers Workers ross.	training based on program rules. heck before starting work. firing standards. laws. This includes tax and labor laws.



SELF-DETERMINATION WAIVER PROGRAM SERVICE AGREEMENT — WAGE MEMO

Worker Name	Employer of	Record Name	Membe	r Name
Please select at least one service to rate of pay for the Worker based of the limit of the least one service to rate of pay for the Worker based of the least one service to rate of pay for the worker based of the least one service to rate of pay for the worker based of the least one service to rate of pay for the least one service to rate of pay for the worker based of the least one service to rate of pay for the worker based of the least one service to rate of pay for the worker based of the least one service to rate of pay for the worker based of the least one service to rate of pay for the worker based of the least one service to rate of pay for the worker based of the least one service to the least of the least one service to rate of pay for the worker based of the least	on the Self-Direct the hourly rate of	ed Services budge pay, not the hour	t for the Member ly rate plus emplo	Oyer taxes or
hour. That is the number you ente	-		now much money	/ they make per
To see how much the Worker's ho	•		efer to the Cost to	o You form.
Request Type: □ New Service	□ Cł	nange Hourly Rate	Effective Date	:
Hourly Services – Service Name,	Service Code, an	d Hour Pay Rate:		
Service Name and Service Code	Hourly Rate	:		
☐ Personal Assistance		oer hour		
☐ Respite	\$	oer hour		
☐ Individual Transportation	\$	oer hour		
Back-up Support (check one): ☐ Yes ☐ No The Worker will ser Transportation If you will transport the Member, • Current Driver's License; a • Current proof of Auto Insu	provide the folk		unable to provide	services.
Agree and Sign				
 The Worker and Employer of Re Read all of this form. Agree that the details pro Discussed and agreed to 	ovided are accur	•	ourly rate details.	
This form is not intended to creatime.	ate a contract of	employment or ra	te of pay for a spe	cific period of
 Worker Signature	 Date	Employer of Rec	ord Signature	 Date



Consumer Direction Hourly Rates

As the employer you have to set your workers' wages using hourly rates approved by TennCare. Below is a chart that shows you the updated rates that can apply, and what your options are for paying your workers. You must pick a rate that is in this chart. It must match with the type of service that worker is providing.

Examples of Employee Rates

Service	Service Code	Hourly Rate
Personal Assistance	9P060	\$12.89
Personal Assistance	9P050	\$15.04
Personal Assistance	9P040	\$16.62
Personal Assistance	9P030	\$17.77
Personal Assistance	9P020	\$18.77
Personal Assistance	9P010	\$18.95
Personal Assistance	9P000	\$21.04

Service	Service Code	Hourly/Daily Rate
Respite 1: 8-15 Hours/Day	9G821/9G841	\$66.12
Respite 2: 16-24 Hours/Day	9G822/9G842	\$203.05
Respite 3: 24 Hours Awake	9G823/9G843	\$240.54
Respite 4: Less than 8	9G820	\$18.34
Hours/Day-Quarter Hour	30820	\$10.54
FMAP Respite: 16-24	9G542	\$203.05
Hours/Day	30342	\$205.05

Service	Service Code	Unit Rate
Individual Transportation	9T611	\$7.13

^{**}Note - The IRS has criteria to determine if your workers are exempt from certain federal taxes (FICA & FUTA) based on the employer/employee relationship. The IRS requires your worker take the exemption if the worker is your child, your parent, or your spouse. This means their net pay amount will be closer to their gross pay amount. However, no taxes will be paid into Social Security or Medicare for them.

Do you need free help with this letter?

If you speak a language other than English, help in your language is available for free. This page tells you how to get help in a language other than English. It also tells you about other help that's available.

Spanish: Español

ATENCIÓN: si habla español, tiene a su disposición servicios gratuitos de asistencia lingüística.

- CDTN Wellpoint: 888-398-0664 (TRS:711)
- CDTN BlueCare Tennessee: 888-450-3240 (TRS:711)
- CDTN UnitedHealthcare: 888-444-3109 (TRS:711)
- CDTN TennCare DDA: 888-450-3242 (TRS:711)

Kurdish: کوردی

ئاگادارى: ئەگەر بە زمانى كوردى قەسە دەكەيت، خزمەتگوز ارپەكانى يارمەتى زمان، بەخۆرايى، بۆ تۆ بەردەستە.

CDTN Wellpoint: 888-398-0664 (TRS:711)

CDTN BlueCare Tennessee: 888-450-3240 (TRS:711) -

CDTN UnitedHealthcare: 888-444-3109 (TRS:711) -

CDTN TennCare DDA: 888-450-3242 (TRS:711)

ربيةعلا :Arabic

وظةحلم: اذا ملكتت قغللا ربية علا اتمدخ دة عاسما ويقغللا رقفوتم ك انجام

CDTN Wellpoint: 888-398-0664 (TRS:711)

CDTN BlueCare Tennessee: 888-450-3240 (TRS:711) -

CDTN UnitedHealthcare: 888-444-3109 (TRS:711) -

CDTN TennCare DDA: 888-450-3242 (TRS:711) -

Chinese: 繁體中文

注意:如果您使用繁體中文,您可以免費獲得語言援助服務。

- CDTN Wellpoint: 888-398-0664 (TRS:711)
- CDTN BlueCare Tennessee: 888-450-3240 (TRS:711)
- CDTN UnitedHealthcare: 888-444-3109 (TRS:711)
- CDTN TennCare DDA: 888-450-3242 (TRS:711)

Vietnamese: Tiếng Việt

CHÚ Ý: Nếu bạn nói Tiếng Việt, có các dịch vụ hỗ trợ ngôn ngữ miễn phí dành cho bạn.

- CDTN Wellpoint: 888-398-0664 (TRS:711)
- CDTN BlueCare Tennessee: 888-450-3240 (TRS:711)
- CDTN UnitedHealthcare: 888-444-3109 (TRS:711)
- CDTN TennCare DDA: 888-450-3242 (TRS:711)

Korean: 한국어

주의: 한국어를 사용하시는 경우, 언어 지원 서비스를 무료로 이용하실 수 있습니다.

- CDTN Wellpoint: 888-398-0664 (TRS:711)
- CDTN BlueCare Tennessee: 888-450-3240 (TRS:711)
- CDTN UnitedHealthcare: 888-444-3109 (TRS:711)
- CDTN TennCare DDA: 888-450-3242 (TRS:711)

French: Français

ATTENTION: Si vous parlez français, des services d'aide linguistique vous sont proposés gratuitement.

- CDTN Wellpoint: 888-398-0664 (TRS:711)
- CDTN BlueCare Tennessee: 888-450-3240 (TRS:711)
- CDTN UnitedHealthcare: 888-444-3109 (TRS:711)
- CDTN TennCare DDA: 888-450-3242 (TRS:711)

Amharic: አማርኛ

ማስታወሻ: የሚናንሩት ቋንቋ ኣማርኛ ከሆነ የትርንም እርዳታ ድርጅቶች፣ በነጻ ሊያማዝዎት ተዘ*ጋ*ጀተዋል፡

- CDTN Wellpoint: 888-398-0664 (ውስማት ለተሳናቸው: TRS: 711)
- CDTN BlueCare Tennessee: 888-450-3240 (ውስማት ለተሳናቸው: TRS: 711)
- CDTN UnitedHealthcare: 888-444-3109 (ውስማት ለተሳናቸው: TRS: 711)
- CDTN TennCare DDA: 888-450-3242 (ውስ ማት ለተሳናቸው: TRS: 711)

Gujarati: ગુજરાતી

. સુયનાઃ જો તમે ગુજરાતી બોલતા હો, તો િનઃશુલ્ક ભાષા સહાય સેવાઓ તમારા માટે ઉપલબ્ધ છે.

- CDTN Wellpoint: 888-398-0664 (TRS:711)
- CDTN BlueCare Tennessee: 888-450-3240 (TRS:711)
- CDTN UnitedHealthcare: 888-444-3109 (TRS:711)
- CDTN TennCare DDA: 888-450-3242 (TRS:711)

Laotian: ພາສາລາວ

ໂປດຊາບ: ຖ້າວ່າ ທ່ານເວົ້າພາສາ ລາວ, ການບໍລິການຊ່ວຍເຫຼື ອດ້ານພາສາ, ໂດຍບໍ່ ເສັງຄ່າ, ແມ່ ນມີ ພ້ອມໃຫ້ທ່ານ.

- CDTN Wellpoint: 888-398-0664 (TRS:711)
- CDTN BlueCare Tennessee: 888-450-3240 (TRS:711)
- CDTN UnitedHealthcare: 888-444-3109 (TRS:711)
- CDTN TennCare DDA: 888-450-3242 (TRS:711)

German: Deutsch

ACHTUNG: Wenn Sie Deutsch sprechen, stehen Ihnen kostenlos sprachliche Hilfsdienstleistungen zur Verfügung.

- CDTN Wellpoint: 888-398-0664 (TRS:711)
- CDTN BlueCare Tennessee: 888-450-3240 (TRS:711)
- CDTN UnitedHealthcare: 888-444-3109 (TRS:711)
- CDTN TennCare DDA: 888-450-3242 (TRS:711)

Tagalog: Tagalog

PAUNAWA: Kung nagsasalita ka ng Tagalog, maaari kang gumamit ng mga serbisyo ng tulong sa wika nang walang bayad.

- CDTN Wellpoint: 888-398-0664 (TRS:711)
- CDTN BlueCare Tennessee: 888-450-3240 (TRS:711)
- CDTN UnitedHealthcare: 888-444-3109 (TRS:711)
- CDTN TennCare DDA: 888-450-3242 (TRS:711)

Hindi: िहंदी

♦ान द♦: यिद आप िहंदी बोलते ह♦ तो आपके िलए मु♦ म♦ भाषा सहायता सेवाएं उपल♦ ह♦।

- CDTN Wellpoint: 888-398-0664 (TRS:711)
- CDTN BlueCare Tennessee: 888-450-3240 (TRS:711)
- CDTN UnitedHealthcare: 888-444-3109 (TRS:711)
- CDTN TennCare DDA: 888-450-3242 (TRS:711)

Serbo-Croatian: Srpsko-hrvatski

OBAVJEŠTENJE: Ako govorite srpsko-hrvatski, usluge jezičke pomoći dostupne su vam besplatno.

- CDTN Wellpoint: 888-398-0664 (TRS-Telefon za osobe sa oštećenim govorom ili sluhom: 711)
- CDTN BlueCare Tennessee: 888-450-3240 (TRS- Telefon za osobe sa oštećenim govorom ili sluhom: 711)
- CDTN UnitedHealthcare: 888-444-3109 (TRS- Telefon za osobe sa oštećenim govorom ili sluhom:
 711)
- CDTN TennCare DDA: 888-450-3242 (TRS- Telefon za osobe sa oštećenim govorom ili sluhom: 711)

Russian: Русский

ВНИМАНИЕ: Если вы говорите на русском языке, то вам доступны бесплатные услуги перевода.

- CDTN Wellpoint: 888-398-0664 (TRS:711)
- CDTN BlueCare Tennessee: 888-450-3240 (TRS:711)
- CDTN UnitedHealthcare: 888-444-3109 (TRS:711)
 - CDTN TennCare DDA: 888-450-3242 (TRS:711)

Nepali: नेपाली

🔷 ान िदनुहोस्: तपाइ�ले नेपाली बोल्नु�न्छ भने तपाइ�को िन�� भाषा सहायता सेवाह� िनः शु� �पमा 🗫

- CDTN Wellpoint: 888-398-0664 (TRS:711)
- CDTN BlueCare Tennessee: 888-450-3240 (TRS:711)
- CDTN UnitedHealthcare: 888-444-3109 (TRS:711)
 - CDTN TennCare DDA: 888-450-3242 (TRS:711)

Persian: فارسى

توجه: اگر به زبان فارسی گفتگو می کنید، تسهیلات زبانی بصورت رایگان برای شما فراهم می باشد.

- CDTN Wellpoint: 888-398-0664 (TRS:711)
- CDTN BlueCare Tennessee: 888-450-3240 (TRS:711) -
- CDTN UnitedHealthcare: 888-444-3109 (TRS:711) -
 - CDTN TennCare DDA: 888-450-3242 (TRS:711) -
- Do you need help talking with us or reading what we send you?
- Do you have a disability and need help getting care or taking part in one of our programs or services?
- Or do you have more questions about your health care?

Call us for free. We can connect you with the free help or service you need. (For TRS call: 711)

CDTN Wellpoint: 888-398-0664

• CDTN BlueCare Tennessee: 888-450-3240

• CDTN UnitedHealthcare: 888-444-3109

CDTN TennCare DDA: 888-450-3242

We obey federal and state civil rights laws. We do not treat people in a different way because of their race, color, birth place, language, age, disability, religion, or sex. Do you think we did not help you or you were treated differently because of your race, color, birth place, language, age, disability, religion, or sex? You can file a complaint by mail, by email, or by phone. Here are three places where you can file a complaint:

TennCare MCO/Contractor Information U.S. Department of Health & Human Office of Civil Rights Compliance Services 310 Great Circle Road, 3W Wellpoint Office for Civil Rights Nashville, Tennessee 37243 Phone: 800-600-4441 200 Independence Ave SW, Rm 509F, (TRS 711) HHH Bldg Washington, DC 20201 Email: HCFA.Fairtreatment@tn.gov Phone: 855-857-1673 BlueCare Tennessee (TRS 711) Phone: 800-468-9698 Phone: 800-368-1019 (TRS 711: 888-418-0008) (TDD): 800-537-7697 You can get a complaint form UnitedHealthcare online at: You can get a complaint form online at: https://www.tn.gov/tenncare/me Phone: 888-383-9253 www.hhs.gov/ocr/office/file/index.html (TRS 711) Or you can file a complaint online at: mbers-applicants/civil-rightsocrportal.hhs.gov/ocr/portal/lobby.jsf compliance.html





SDWP Self-Direction Handbook

Including simple tips on being an employer and directing your own care

¿Necesita un manual de TennCare en español? Para conseguir un manual en español, llame a Consumer Direct Care Network al **1-888-450-3242**

We do not allow unfair treatment in TennCare.

No one is treated in a different way because of race, color, birthplace, religion, language, sex, age or disability. Do you think you've been treated unfairly? Do you have more questions? Do you need more help? You can make a **free call** to the **TennCare Connect** at 1-855-259-0701.

Table of Contents

Introduction	3
What is Self-Direction?	3
Help you'll receive in Self-Direction	3-4
Being an Employer in Self-Direction	4
Writing a job description	4
Deciding how much to pay workers	5
Minimum requirements for Self-Directed workers	5
Hiring friends and family	6
Finding workers	6
Screening people you may want to hire	6-7
Interviewing	7-12
Narrowing down the applicants	12
Making an offer	12
Background and registry checks	12
Training your workers	13
General supervision	14
Performance evaluation	14
Signing a Service Agreement	15
Setting and Changing your workers' Schedule	15
When things don't work out—firing an employee	15-16
Protecting property and personal safety	16
Meeting your needs while you get started in Self- Direction	16
Withdrawal from Self- Direction	16-17
Appendix A: Sample job description and want ads	18

Introduction

This handbook tells you about Self-Direction in the SDWP program. It includes some tips on how to hire your own workers and direct your own supports. You'll get more information and training from your Supports Broker.

What is Self-Direction?

Self-Direction is a way of getting some of the kinds of home care you need. Home care services are sometimes called **Home** and **Community Based Services** or HCBS.

Self-Direction gives you more choice and control over WHO supports you and HOW they support you. To make these choices, you must accept the responsibility of being an employer.

In Self-Direction, **you** actually employ the people who support you —they work <u>for you</u> (instead of an agency provider). This means that <u>you</u> must be able to do the things that an employer would do. These include things like:

- Find, interview and hire workers to provide care for you
- Define workers' job duties
- Develop a job description for your workers
- Train workers to provide support based on your needs and preferences
- Provide a safe working environment
- Set the schedule at which your workers will provide your support
- Make sure your workers use the timesheet system to record time worked
- Make sure your workers provide only as much support as you are approved to receive
- Make sure the no worker provides more the 40 hours of support each week
- Supervise your workers
- Evaluate your workers' job performance
- Address problems or concerns with your workers' performance
- Fire a worker when needed
- Decide how much your workers will be paid (from a range of rates set by the State)
- Review the time your workers report to be sure it's right
- Ensure there are good notes kept in your home about the supports your workers provide
- Develop a back-up plan to address times that a scheduled worker doesn't show up (you can't decide to just go without services)
- Activate the back-up plan when needed

Help you'll receive in Self-Direction

You or your representative will have help doing some of the things you must do as an employer. The help will be provided by **C**onsumer **D**irect **C**are **N**etwork **T**ennessee (CDTN). There are 2 kinds of help you'll receive:

- CDTN will help you and your workers with paperwork and payments.
 - They'll help you fill out the paperwork you must complete to be an employer.
 - They'll help your workers fill out the paperwork they must complete to be your workers.

- They'll provide training for you, your Representative, and the workers you pick.
- They'll make sure the workers you pick are qualified to deliver your support, and that they pass a background check.
- o They'll pay your workers for the approved care they give.
- They'll withhold, file and pay all required payroll taxes.
- CDTN will hire or contract with a Supports Broker for you. A Supports Broker is a person
 who will help you with the **other** kinds of things <u>you</u> must do as an employer. These are
 things like:
 - Find and interview workers
 - Write job descriptions
 - Train workers
 - Schedule workers
 - Develop a back-up plan to address times when a scheduled worker doesn't show up
 - BUT, your Supports Broker CAN'T supervise your workers. You or your Representative must be able to do that by yourself.

When you decide to be in Self-Direction, your DIDD Case Manager will tell CDTN. Once they do, CDTN will assign a Supports Broker to you within 5 days. Your Supports Broker will contact you to get started in Self-Direction.

After you start getting services through Self-Direction, your Supports Broker will call you at least once a month to see how things are going. They'll visit you in your home at least twice a year. They may call or visit more often to make sure you're getting the support you need. You can call your Supports Broker if you have questions about Self-Direction.

Besides helping you with the things listed above, CDTN is required:

- To report any suspected abuse, neglect or financial exploitation by your workers, your Representative for Self-Direction, or others.
- To report and investigate:
 - Severe injuries that occur while you're getting care through self-direction
 - Mistakes your workers make giving you medicine (if you elect to self-direct health care tasks)

DIDD will pay CDTN for the supports they provide.

Being an Employer in Consumer Direction

Writing a job description

Before you start looking for a worker to provide support for you, it's a good first step to write a job description. It's a good idea even if you plan on hiring a friend or family member. A job description helps you decide what kinds of support you need, and what you're looking for in a worker. It also helps your workers know what you expect.

You can use the job description as a guide when screening or interviewing applicants. You can make sure applicants are willing and able to give the kinds of help you need. You can also use it

to help you train the workers you hire, and to monitor their performance. Are they doing the things you hired them to do?

The job description should include:

- A summary of basic job duties
- Qualifications the person must have
- Specific information on how you want the job performed
- Days and times you need help

You should discuss the job description with your workers and make sure they agree to perform the support you need. Have them sign a copy of the job description or attach it to your Service Agreement.

If your needs change, you can update the job description. Review the job description with your workers any time it changes and at least once a year.

Deciding how much to pay your workers

There are several rates that can be paid for **most** of the services available through Self-Direction. These rates are set by the State and listed in your Individual Support Plan. For **most** services, you can decide which rate you'll pay each worker for the services they provide. You can pay different workers a different rate, but you can only set one rate for each worker. How do you know which rate to pay? Here are some things you may want to think about:

- How much experience does the worker have providing care for you or for others?
- Will care be provided during "normal" work hours? Or, will the worker provide care in the evenings or on weekends?
- What kinds of tasks will the worker perform? Are they simple tasks, or do they require more skill and effort? Is there heavy lifting involved?
- Will the worker be helping you with your medicine?
- Will the worker be going with you or transporting you into the community?

Your Supports Broker will talk with you about the rates you can choose to pay.

Minimum requirements for workers

A person must meet all of these requirements to be a worker in Consumer Direction:

- 18 years of age or older
- Not the Person Supported spouse, Conservator or Power of Attorney (unless the court order says you can)
- Able to perform all of the services (including tasks) needed by the person supported
- Able to provide care at the schedule needed by the person supported
- Has basic reading and writing skills
- Valid Social Security number and authorized to work in the United States
- Pass a criminal record check or has been granted an exception, and does not appear on the Office of the Inspector General, abuse, sexual offender registries, and other applicable registries.
- Complete all required training (including CPR and First Aid)

- Complete all required paperwork to provide care through Self-Direction
- Sign a Medicaid Agreement and obtain a Medicaid provider number
- Have a valid driver's license and proof of insurance (if they'll drive you places)

Hiring friends and family

You may already know who you want to hire to provide your support. It could be a friend or family member. BUT, you can't hire your spouse, Conservator or Power of Attorney (unless the court order says you can) to provide care.

Finding workers

If you don't already know who you want to hire, there are lots of ways to find workers. Be sure friends and family members know you're looking to hire someone to help you. You can make a flyer or advertisement. You can post it on bulletin boards at local employment offices, grocery stores, churches, colleges or social service agencies—any place you think you may find people looking for work. Call first or talk with someone to find out about rules they may have for posting flyers.

You can also run an ad in the employment section of local college or community newspapers. If you run an ad, be sure to ask how much it will cost first. If it's a daily paper, Sunday ads probably cost more than weekday ads. It's OK to ask for help trying to keep the cost as low as possible. It's also OK to call around and check prices before you decide where to place your ad. In making an ad or flyer, be careful to not include too much information. Never include your home address. It may be best to have interested people respond by phone. That way, you can screen them first.

Screening people you may want to hire

Once you identify people interested in working for you, you may want to screen them first. Screening means that you ask some questions to find out more about that person. It will help you decide if you want to interview that person. Screening is usually done over the phone, but it could be done through email or other ways too.

Screening helps the applicant understand what you're looking for in an employee and what to expect. You can use the job description as a guide. Tell each applicant you screen that you're required by law and TennCare rules to conduct a criminal background check, and that you will be checking references. You may also want to mention the rate (or range of rates) you're willing to pay, and make sure the applicant is still interested.

Ask and answer *only* job-related questions during the screening. Don't ever give out personal information, except what the person must know in order to decide if they can deliver the care you need.

Here are some quick tips and reminders about screening applicants:

- Call people back as soon as possible.
- Provide basic information about the job and ask if it sounds like something they're

interested in and able to do.

- Ask a few questions:
 - O Why are you interested in this kind of work?
 - O What training or experience do you have?
 - Are there any parts of the job you may not be able to do? You may want to ask specifically about things like lifting, transfers, help with bathing or toileting, or medication. If you need someone to accompany or transport you into the community, you may want to ask about that too.
- Be organized and take notes. It will be difficult to remember each applicant's responses.
- You may want a family member or friend to help you. You can also ask your Supports Broker.
- Don't answer any personal questions.

If, at the end of your screening, you think you'd like to interview this person, you can set a time while you're on the phone. If you're not sure, you can politely end the conversation by saying, "Thank you for your time. I'll be making my final selections by (date) and will contact my top choices to set up an interview. Thanks again, good-bye."

Remember...you don't have to interview anyone. Let each person know you'll call them back if you decide to interview them.

Interviewing

Once you've screened applicants, you're ready to interview applicants you may want to hire. A face-to-face interview gives you the chance to learn as much as you can about the person applying for the job. It also gives the applicant a chance to learn about the job—what you need and expect—so both of you can make a good decision. This works best if you're prepared.

It's a good idea to have questions ready that you want to ask. Here are some examples. Pick those that make sense for you. Add other questions about the kind of help you need.

- Tell me a little about yourself.
- Tell me about your work experience.
- What do you like best and least about the work you have done in the past?
- Do you have any training or experience helping someone who has a disability? Give me some examples.
- Are you comfortable around people with disabilities?
- Are you prompt and reliable?
- How much notice would you need if I need extra help?
- Would you be able to help me with lifts or transfers using the right equipment?
- Can you think quickly on your feet? Give me some examples.
- How do you handle differences of opinion with an employer? Can you give an example?
- How do you handle constructive criticism? Can you give an example?
- How do you deal with another person's anger or frustration?
- Do you feel comfortable bathing someone?
- Do you feel comfortable helping with toileting?
- Are there things you don't feel comfortable doing?
- Do you have reliable transportation to and from work?

- Describe your best qualities.
- Describe your worst qualities.
- What's your pet peeve?
- Do you prefer/require lots of supervision, or just a task list?
- Do you have any questions/concerns about the job?

Questions you CAN'T ask during a screening or interview

When you're an employer, you must be fair to all of the people who apply to work for you. To help you treat people fairly, there are questions you shouldn't ask during a screening or interview, or use as reasons to hire (or not hire) someone. It's against the law to not hire a person for any of these reasons:

Marital/Parental Status

- Don't ask applicants if they're married, pregnant or planning to become pregnant.
- Don't ask if applicants have children, the number or age of their children, or about childcare.
- You may ask if a person can work the hours you need help, but you must ask <u>all</u> applicants (men and women) the same question.
- o Don't ask the applicant about the **names of family members** or **where they work**.

National Origin or Native Language

- Don't ask about a person's birthplace or citizenship. You can ask, "If hired, can you provide proof that you're eligible to work in the U.S.?" But, you don't need to ask since all new employees must complete the federal I-9 form and provide that proof. If you decide to ask the question, you must ask <u>all</u> applicants (not just someone you think may not be a U.S. citizen).
- Don't ask the person about their native (or first) language. It's OK to make sure the
 applicant can clearly understand and communicate with you in order to do their job.
 But, you can't simply ask what language the person speaks.

Age

 Never ask an applicant's age except to make sure the person is at least 18 years old, which is required for Consumer Direction.

Religion, Schools, and Organizations

- Don't ask any questions about religious beliefs. Don't ask if the person goes to church or where they go to church. It's OK to be sure they understand the work schedule and are able to provide care when you need it.
- O Don't ask the person about their star (or zodiac) sign.
- Don't ask where a person goes to school. But, you can ask about education the person has completed that may help them do the job.
- Don't ask about clubs or organizations the person belongs to.

Criminal Record

• Don't ask if the person has ever been **arrested**. But, you may ask about a conviction if it's related to the job. For example, you could ask if the applicant has ever been convicted of driving under the influence if the person you're hiring will be driving you

into the community. Remember, all workers must pass a criminal background check in order to provide care in Consumer Direction.

Discharge from Military Service

 You can ask about military service, but can't ask about the type of discharge. That's because it might be a way to learn about other things you can't ask about—like disabilities or arrests.

Race

You can't ask about or discriminate against any applicant based on their race.

Disabilities and Health Problems

- With the passage of the Americans with Disabilities Act of 1990 (ADA), you must be very careful when asking questions about an applicant's abilities (or disabilities). You can't ask if the person has any disabilities or health problems. Instead, describe the requirements of the job and focus on the applicant's ability to meet them. You can ask applicants if they're able to perform all of the required tasks safely.
- O What if an applicant voluntarily discloses a disability or has an obvious disability? If you think it may be necessary to make changes so the applicant can perform the job, you may ask limited follow-up questions to decide what those changes might be. But, never ask questions about the kind or severity of the person's disability.

Sex

You can't discriminate against any applicant based on their gender.

Political Party

You can't ask about their political party the person belongs to or how they vote.

Job Attendance

You should tell applicants when care will be needed and make sure they can work the hours that you need them. It's also OK to ask about an applicant's attendance record at previous jobs. (People miss work for lots of reasons, not just illness.) But, you can't ask how many absences at a prior job were due to illness. You can't ask about job-related injuries or workers' compensation claims. Don't ask about the health of family members or others in their life either. Under the ADA, you can't decide not to hire someone because they have a relationship or association with a person who has a disability.

Drug Use

It is OK to ask an applicant about current use of illegal drugs. BUT, you can't ask about prior use of illegal drugs or about any prescription drugs they now take. AND, you can't the person if they have any addictions.

Finances

- You can't ask if the person owns or rents their home.
- You can't ask if the person owns a car, unless the job includes transporting you into the community, and the person will need to drive their own car.
- You can't ask the person's credit rating.

Set a day and time for the interview that works for you and the applicant. Decide where you'll meet. If you're interviewing in your home, give the person directions to your house. If you prefer not to interview in your home, find another place that works for both of you. Be sure you have each other's phone number in case one of you needs to change the time.

When the applicant arrives

Pay close attention. Do they look neat and clean? Are they dressed appropriately? Do they seem comfortable around you? Do you feel comfortable around them? Find out as much as you can about them. You will be hiring someone who may perform very personal tasks for you. Your decision may be based on just a few contacts. Make the interview count. Your health and safety depend on the choice you make.

- Try to help the applicant feel comfortable. You can ask, "Did you have any trouble finding the house?" Talking about the weather is always safe and helps people relax.
- Have the applicant fill out a job application. (CDTN will give you one.) Then give them the
 job description. Have the applicant read the job description while you look over the
 application. Pay attention to:
 - o How does it look? Is it neat?
 - Past experience
 - Is it complete? (Does it include work experience and education?)
 - What are the employment patterns? (Are there frequent job changes?)
- Be sure to ask about:
 - Gaps in employment (any time period of over one month)
 - Things that are missing (education, former employers)
 - Inconsistency (information or dates that don't make sense)

(If you have questions about any of the information on the application, ask them during the interview.)

- Explain your disability/needs, as you feel comfortable.
 - Give information that would be important for someone to understand if they were helping you.
 - o Review the job description.
- Ask the Interview Questions.

After you finish your questions, ask applicants if they have any questions. The questions they ask can tell you a lot. Be sure not to talk too much—you want to learn about them.

Things to look out for

- An applicant who:
 - Has alcohol on their breath
 - Appears unclean (dirty hair, dirty fingernails, messy clothes)
 - Is rude or disrespectful
 - Is late
 - Discloses confidential or negative information about previous employer
 - Takes control of the interview
 - Seems to have pity toward you
 - Makes little eye contact (Keep in mind it might also mean the person is shy or from a culture that thinks too much eye contact is disrespectful.)
 - Begins the interview by telling you all the things s/he can't do or all the times they can't work
 - Can't provide references or contact information for former employees (Even someone who just moved should have friends or previous employers elsewhere.)

- Says they just really need a job and will take anything for now
- Looks to a non-disabled person in the room for guidance or directs responses to that person

Be sure to discuss

- Duties and responsibilities of the job
- Specific hours and days of work
- Rate of pay
- Arranged time off
- How they will be trained
- How their performance will be evaluated
- How much notice is expected from the worker and employer for termination of services

Be sure to take good notes during the interview. You can refer back to your notes to decide who you want to hire. You don't have to do the interview alone. You can ask a friend or family member to sit in on the interview with you. You can also ask your Supports Broker. It may also be helpful to have someone else to compare notes with after the interview.

Here are some quick tips and reminders about interviewing applicants

- Hold the interview in a place that's safe for you.
- Having a second person sit in is a good idea for safety, and because that person may notice things during the interview that you don't.
- Eliminate distractions. Turn the TV and radio off. Make sure pets and children will not interrupt
 - Recognize that it's natural to feel nervous when interviewing, the prospective worker is probably nervous too.
 - Being prepared for the interview will lower your anxiety level.
 - Having a friend or family member with you may help calm your nerves.
- Be Prepared. Before the Interview, Make Sure You Have:
 - A blank application form (CDTN will give you one)
 - A job description
 - Information about your disability
 - o Information about special equipment you use
 - A way to record your impressions (write them yourself, have a tape recorder or ask a friend to take notes)
 - A list of the interview questions you will ask (see list of suggested questions we have included in this handbook)
- Planning the Interview Questions
 - o Decide ahead of time what questions you will ask, and write them down.
 - Frame your interview questions to give you the information you need. (At the very least you want someone who is trustworthy, reliable and responsible. Ask questions that will give you that information).
 - By using the same list of questions for each applicant, you will be able to compare their responses more easily.
 - Don't ask illegal questions. (See the "Questions You CAN'T Ask in a Screening or Interview" page.)

Narrowing down the applicants

Once you've completed your interviews, you're ready to choose your top candidates. Review the answers the applicants gave you to the interview questions along with notes you made. If you had a friend or family member with you during the interviews, compare notes with them.

After you've considered everything and picked the best ones, you need to **check references**. This is an important step. Never hire someone without talking with each of the references they provide. You should also call former employers if they're not listed as references.

Keep a list of names and numbers of your other top choices, even if the first one accepts. You may want to hire more than 1 worker. OR, you may want to see if others would be willing to be back up workers when your regular worker can't be there. You may also want to come back to this list if the worker you hire doesn't work out.

Making the offer

Only after these steps have been completed are you ready to make an offer. Call and offer the job to the person you want to work for you. If they accept, you'll need to meet with the worker to fill out the employment packet provided by CDTN. Your workers must complete and submit all required paperwork to CDTN and complete all required training **before** they can begin work. CDTN will let you know when your workers are ready to start.

Background and registry checks

If they accept the offer, then CDTN will do the background check and check the abuse and sexual offender registries. They must pass these checks before they can begin to work for you. What if they don't? You can choose to hire a worker who fails the background check (not the registry checks) IF the worker meets all of the exceptions listed in TennCare rules. CDTN will let you know what those rules are. Think carefully before deciding to do this. If you decide to hire someone with a criminal history, you do so at your own personal risk.

Training your workers

There are different kinds of training your workers must complete. All workers must complete this training, even friends and family. Some of the training will be provided or arranged by CDTN. There's a list of training topics CDTN must cover.

In addition, you must train your workers on how to support <u>you</u>. Schedule a time to orient and train your new worker.

You'll want to review the job description again, but in greater detail. In addition to talking about each of the tasks to be performed, you'll explain how you want each of those tasks performed.

Even if your worker has experience, your situation is unique and different. Set the tone that you are the employer. Even if you talked about some of these things in the interview, it's important

that you do it again. Training a new worker should include:

- A tour of your living space.
 - Show your new worker where supplies and equipment are kept.
- Talk about your disability.
 - Discuss your disability and anything specific your worker should know (i.e., Do you get more fatigued as the day goes on? Are you sensitive to cold? Do you have days on which you can do more for yourself than other days?).
- Explain and demonstrate worker duties.
 - o Give an overview of the job duties. Use the job description.
 - Talk about how you want each task to be performed; give step-by-step instructions, including the order in which they should be performed. Be specific.
 - If possible, have someone there who helps you that can help demonstrate the tasks.
- Safety and Security
 - o Lifts and Transfers Review safe procedures for completing lifts and transfers.
 - If you're requiring your worker to lift you, train them in proper lifting procedures to avoid injury to either one of you.
 - Discuss safety guidelines for any disability-related equipment the worker will be expected to use.
 - Reinforce safety guidelines for any household appliances or equipment the worker will be expected to use.
 - Discuss what to do in case of an emergency with your worker.
 - Universal Precautions Reinforce the importance of washing hands thoroughly before preparing food, and before and after personal care duties. Discuss the use of plastic gloves if preferred.
- Expectations Review the following topics:
 - Job Description and Performance Expectations. Be sure to stress the following topics:
 - Confidentiality What you say and do in your home should remain confidential. The kind of help being provided by your worker is not to be discussed with their friends, family members or other individuals they may work for. Be specific. Some people think if they are not saying something bad about you, it is not a violation of confidentiality. The worker should be reminded that it is not only disrespectful, but that violating confidentiality can be grounds for termination.
 - Punctuality Make sure your worker understands the importance of reporting to work on time. If late, this can result in your care not being provided as needed. It can also cause problems with the call-in system and your worker's paycheck.
 - Notice of time off What are your expectations?
 - Mutual Respect Let your worker know the kind of behavior you expect and what they can expect from you in return.
 - Acceptable Behavioral Standards Be clear about what you think is appropriate work behavior and what is not (how you speak to each other, dress standards, etc.).
- Review the rate of pay, schedule, and call in/call out requirements with the EVV.

General supervision

Being a good employer requires that you talk with your workers on a regular basis to let them know if they're doing a good job. You should tell them the things they're doing well, and areas where they could do better. If there are problems, you should address them with the worker right away.

Talk with and treat your worker as you would like to be treated. Be clear about job duties and about their performance. Be respectful when giving direction and feedback.

Feedback should also be specific. Say, "You did a good job of cleaning the kitchen yesterday after dinner," rather than just "Good job." Tell your worker, "I need you to give me more time to move from my bed to the chair," rather than "You move too fast."

Performance evaluation

In addition to providing your worker with regular feedback, it's important to formally review their job performance at least once a year. The formal performance evaluation should review the good and bad things you've already talked about with your worker. If there are problems your employee needs to work on, you should talk with them about ways to improve performance, agree on what these are and set a timeframe to re-evaluate.

File the evaluation and your notes of the discussion in the binder CDTN gives you.

Signing a Service Agreement

You or your Representative for Self-Direction must sign a Service Agreement with each worker you employ. It's like a contract that sets out what each of you agree to do.

A worker can't start giving your care through Self-Direction until:

- ✓ They have completed all required paperwork and training.
- ✓ Passed a background check.
- ✓ Been found by Consumer Direct Care Network to meet all other requirements to be a worker in Self- Direction.
- ✓ AND signed a service agreement.

Setting and changing your workers' schedule

Your Individual Support Plan lists the services you need. It also says **when** you need the services and **when** you need the service to be delivered.

Once you hire workers to give your care through self-direction, you must decide the hours that each of your workers will work. The schedule for your workers must match the schedule at which you need services to be delivered that's in your Individual Support Plan. You may choose to have a worker provide more than one service for you.

Once you set your workers' schedules, CDTN will enter them into the system. Workers will then enter into timesheet.

What if you want to change your workers' schedule? You can, but you must contact your DIDD Case Manager first. They will work to change the schedule in your Individual Support Plan.

If your worker has repeated problems with providing support as scheduled it may affect the workers employment in Self-Direction.

When Things Don't Work Out - Firing an Employee

Firing a worker is never easy. The worker may be nice person who is just not meeting your needs.

If you decide to fire a worker, you may want to have another person with you when you tell them. This could be a family member, friend, or your Supports Broker. If you think the worker may become angry or do something to harm you, you should not be alone when you have this discussion.

If possible, do some advance planning. Decide what the final date of employment will be. Try to have another worker ready to provide your support. If not, make sure the people in your back-up plan are ready to provide your support while you find someone.

You should fire a worker right away if your worker has:

- Stolen something from you (this includes using your money or a debit or credit card to buy something without your OK)
- Neglected or abused you, or threatened to harm you
- Done anything that places you at serious risk of harm
- Severely violated your Service Agreement

Any actions that are against the law should be reported to the police.

If you have to terminate your worker's employment:

- Keep written notes of the discussion and your reasons for letting them go. This will
 protect you in case of a later dispute.
- Keep employment records for a while.
- Make sure you get back any keys or other items the person has.

If there are things the worker does well, you can offer to write a letter of reference highlighting those skills.

Protecting Property and Personal Safety

When you receive support at home, it's a good idea to take a few simple steps to protect your safety and your property.

To protect your property:

Make an inventory of valuable items in your home, the date of purchase and the price.
 Give a copy of the inventory to your insurance agent or a family member. If you have a loss it will help you file a claim.

- Mark valuable items so that if they are stolen they are easier to recover.
- Consider buying homeowner's or renter's insurance to help recover items in case of theft or other loss.
- Check your phone bill and credit card bill to ensure that charges are not being made by someone else.
- Make sure you get keys back from any ex-employee. Change your locks if any keys are not returned by ex-employees.

To protect your personal safety:

- If anyone threatens you, notify police as well as neighbors and family/friends. Make sure neighbors and family/friends are aware if you fire an employee.
- Always dial 9-1-1 in an emergency.

Meeting Your Needs While You Get Started in Consumer Direction

It may take a while to get your support started through Self-Direction. You must complete required paperwork and training. Then, you must find workers to hire. They must complete required paperwork and training and pass a background check.

Withdrawal from Self-Direction

Deciding you don't want to be in Self-Direction anymore

What if you decide you don't like hiring your own workers? You can withdraw from Self Direction at any time. You can keep getting some support through Self-Direction and decide to use provider agencies for other supports. OR, you can start getting all of your support through provider agencies. It's up to you.

To end Self-Direction of any or all supports, call your Case Manager. They will work with CDTN. After you contact your DIDD Case Manager, you will need to let your workers know that you will no longer need their support after a certain date. Work closely with your DIDD Case Manager to be sure you allow enough time to get provider agencies in place before you stop getting support through Self-Direction.

When DIDD decides it's not safe for you to be in Self-Direction anymore

If your DIDD Case Manager or your Supports Broker feels it is unsafe for you to continue getting care through Self-Direction, you may not be able to stay in Self-Direction. This includes things like:

- Your Representative isn't able to help you anymore and you don't have anyone else.
- You can't find or keep workers to provide your support.
- Your back-up plan isn't working.

Your DIDD Case Manager or Supports Broker can recommend that you stop being in Self-Direction, but the final decision is made by DIDD. Before your Self-Direction ends, you'll get a letter. That letter will say how to appeal if you think it's safe for you to stay in Self-Direction.

and help you choo	se agency providers	5.		

Appendix

Sample Job Description:

Personal Assistance services needed for a 35-year-old female with physical disabilities.

Duties include: assistance with bathing, dressing, personal hygiene, toileting (including bowel and bladder care), eating, and range of motion exercises. Accompany into the community as needed. Give medication during hours care is provided.

Education and Experience: No degree required. Prefer someone with experience providing attendant services in the home for a person with disabilities.

Salary Range: \$10.00 to \$12.50 an hour depending on experience.

Hours: 5 hours per day, Monday, Wednesday and Friday, from 7:00 a.m. to noon and some weekend hours.

Other Requirements: The person selected should be prompt, reliable, able to work independently and have good personal hygiene. The person selected must submit to a criminal background check.

Sample Want Ads:

Wanted: Female to work full-time as a respite worker for a person with a physical disability. Some light housekeeping and cooking required. Wages based on experience. Call Deborah at (XXX) 555-XXXX.

Need dependable person to provide personal assistance for a person with a disability. 6 p.m. to 9 p.m. M-F. Salary \$8.00/hour. Call Bill at (XXX) 555-XXXX.

Worker Backup Planning

Having a backup plan incase an employee cannot make it to work is very important for the care of all SDWP Persons Supported.

Reasons employees might miss work:

- Sick Day
- Inclement weather
- No call/No show
- Family Emergency
- Vacation
- Holidays
- Personal Time Off

If one of the above occurs, all participants in the SDWP program must be prepared with a backup employee who would be able to care for the Persons Supported needs.

Your Support Broker from PCG will assist you with coordinating a backup employee emergency plan. You will need to consider:

- If the backup employee will be paid or unpaid
- If the backup employee is willing to work for Person Supported
- If the backup employee is typically available during hours that main employee works

The Support Broker will need the following information for the backup employee:

- Name
- Relationship
- Phone number
- Email

Helpful Hint: keep all emergency phone numbers and back up employee information on the fridge for easy reference.



SDWP Worker Training Record

Name of Worker:						
Name of Person Suppo	orted:					
Course Name	Date Training Completed	Grade	Date of Refresher	Date of Refresher	Date of Refresher	Date of Refresher
SDWP Program						
Overview Roles and Responsibilities within program and CDTN						
Supporting older adults and people with disabilities						
Self-direction of healthcare tasks						
Universal precautions and blood-borne pathogens						
Reporting requirements						
Time Entry – Electronic Visit Verification and the Care Attend App						
Signature of Worker: _				Date:		

Signature of Employer: ______ Date: _____

PERSONAL PROFILE

Person's Name:

Information and Training S	Specific to the	Person		
Employee Name:			Training Date:	
Annual				
Update Section Update Section				
I. What you must know abo	out me first. W	Vhat peo	ple admire about me.	
II. How do I communicate?				
What is Happening?	What Does	do?	What we think it means	What others should do
III. Relationships: (Relationsh	ip Map Tool)			
Family and Friends:		Paid Staf	f:	Others:
IV: What supports/services d	o I need to have	e a Good	Day? (Good Day/Bad Day To	ool)
V. Things I really like to do an	id places I enjoy	y going.		
VI: What supports do I need	for Activities of	Daily Liv	ing and what do they look li	ke for me?
ти типи сирропо истопом		,		
VII: How to keep me safe in t	he event of a fire	e or natu	ral disaster.	
I have implementation or a (Please mark all that apply are Speech and Language/Heart Mealtime Instructions Behavior Support Instruction Nutritional Instructions Adaptive Equipment Instructions Occupational Therapy Instructions Other Signature of Employee: Signature of Instructor:	nd provide the ding Instructions/E s/Plan ions	late the in	structions were trained)	

Person Supported
Outcomes Outcome 1:
Outcome 2:
Outcome 3:
Outcome 4:

Self-Determination Waiver Program Daily Log (Please write legibly)

Person Supported Name:		What outcomes were addressed during services?
Worker Name:		•
Date of Service):	•
Time In:	am/pm (Circle one)	•
Time Out:	am/pm (Circle one)	•
		•

Daily Notes with Actions & Outcomes				
What did the Person Supported learn about? What worked well? What did the Person Supported like about the activity?				
What did you learn about? What did not work well? What did the Person Supported not like about the activity? What needs to change?				
Who was there? (Family, Friends, Supporting Personnel, Visitors, Etc.)				
Overall Comments on the Person Supported's Day: Was it a good day? Was it a bad day? Why?				
Other Important things about the Day: (Behavioral Incidents, Reportable Incidents, Medical Concerns/Symptoms, Complaints, Etc.)				
Worker Signature:				
Employer Signature:				

Self-Determination Waiver Program (SDWP)

Transportation Logs

Person Supported Name:		Person Supported ID:	
Worker Name:		Worker ID:	
Date Of Service:	Location:	Worker Signature:	Person Supported Signature:

- Individual Transportation services are:
 - For transport of a Person Supported
 - Not for emergency transport
 - For transport to and from approved activities. The activities are listed in the Individual Support Plan (ISP) for the Person Supported.
 - Offered to enable individuals and their personal assistant (as needed), to gain access to:
 - Community life
 - Activities
 - Resources

The ISP lists which of these are accessed.

- All vehicles used must be insured. Car insurance must meet what the state requires for minimum insurance.
- These logs should be kept in the home of the person supported

All employers are required to post the following posters per federal and state regulations. CDTN advises that workplace posters be posted in a visible location where work is performed by your employees. The posters provide general information about workplace safety, minimum wage regulations, unemployment insurance procedures, discrimination policies, and employee leave regulations.

Questions?

If you have any questions regarding the payroll service, or about workplace posters, please contact CDTN. Thank you for your attention.

Sincerely,
Consumer Direct Care Network Tennessee (CDTN)
2 Vantage Way
Suite 250
Nashville, Tennessee 37228

Website: www.consumerdirecttn.com
Email: InfoCDTN@consumerdirectcare.com

CDTN's phone number for Amerigroup services: 1-888-398-0664 CDTN's phone number for

BlueCare services: 1-888-450-3240

CDTN's phone number for United services: 1-888-444-3109



Job Safety and Health IT'S THE LAW!

All workers have the right to:

- A safe workplace.
- Raise a safety or health concern with your employer or OSHA, or report a workrelated injury or illness, without being retaliated against.
- Receive information and training on job hazards, including all hazardous substances in your workplace.
- Request a confidential OSHA inspection of your workplace if you believe there are unsafe or unhealthy conditions. You have the right to have a representative contact OSHA on your behalf.
- Participate (or have your representative participate) in an OSHA inspection and speak in private to the inspector.
- File a complaint with OSHA within 30 days (by phone, online or by mail) if you have been retaliated against for using your rights.
- See any OSHA citations issued to your employer.
- Request copies of your medical records, tests that measure hazards in the workplace, and the workplace injury and illness log.

This poster is available free from OSHA.

Contact OSHA. We can help.

Employers must:

- Provide employees a workplace free from recognized hazards. It is illegal to retaliate against an employee for using any of their rights under the law, including raising a health and safety concern with you or with OSHA, or reporting a work-related injury or illness.
- Comply with all applicable OSHA standards.
- Notify OSHA within 8 hours of a workplace fatality or within 24 hours of any work-related inpatient hospitalization, amputation, or loss of an eye.
- Provide required training to all workers in a language and vocabulary they can understand.
- Prominently display this poster in the workplace.
- Post OSHA citations at or near the place of the alleged violations.

On-Site Consultation services are available to small and medium-sized employers, without citation or penalty, through OSHA-supported consultation programs in every state.





Seguridad y Salud en el Trabajo ¡ES LA LEY!

Todos los trabajadores tienen el derecho a:

- Un lugar de trabajo seguro.
- Decir algo a su empleador o la OSHA sobre preocupaciones de seguridad o salud, o reportar una lesión o enfermedad en el trabajo, sin sufrir represalias.
- Recibir información y entrenamiento sobre los peligros del trabajo, incluyendo sustancias toxicas en su sitio de trabajo.
- Pedir una inspección confidencial de OSHA de su lugar de trabajo si usted cree que hay condiciones inseguras o insalubres. Usted tiene el derecho a que un representante se comunique con OSHA en su nombre.
- Participar (o su representante puede participar) en la inspección de OSHA y hablar en privado con el inspector.
- Presentar una queja con la OSHA dentro de 30 días (por teléfono, por internet, o por correo) si usted ha sufrido represalias por ejercer sus derechos.
- Ver cualquieras citaciones de la OSHA emitidas a su empleador.
- Pedir copias de sus registros médicos, pruebas que miden los peligros en el trabajo, y registros de lesiones y enfermedades relacionadas con el trabajo.

Este cartel está disponible de la OSHA para gratis.

Llame OSHA. Podemos ayudar.

Los empleadores deben:

- Proveer a los trabajadores un lugar de trabajo libre de peligros reconocidos. Es ilegal discriminar contra un empleado quien ha ejercido sus derechos bajo la ley, incluyendo hablando sobre preocupaciones de seguridad o salud a usted o con la OSHA, o por reportar una lesión o enfermedad relacionada con el trabajo.
- Cumplir con todas las normas aplicables de la OSHA.
- Notificar a la OSHA dentro de 8 horas de una fatalidad laboral o dentro de 24 horas de cualquier hospitalización, amputación, o pérdida de ojo relacionado con el trabajo.
- Proporcionar el entrenamiento requerido a todos los trabajadores en un idioma y vocabulario que pueden entender.
- Mostrar claramente este cartel en el lugar de trabajo.
- Mostrar las citaciones de la OSHA acerca del lugar de la violación alegada.

Servicios de consulta en el lugar de trabajo están disponibles para empleadores de tamaño pequeño y mediano sin citación o multa, a través de los programas de consulta apoyados por la OSHA en cada estado.



EMPLOYEE RIGHTS

UNDER THE FAIR LABOR STANDARDS ACT

FEDERAL MINIMUM WAGE

\$7.25 PER HOUR

BEGINNING JULY 24, 2009

The law requires employers to display this poster where employees can readily see it.

OVERTIME PAY

At least 1½ times the regular rate of pay for all hours worked over 40 in a workweek.

CHILD LABOR

An employee must be at least 16 years old to work in most non-farm jobs and at least 18 to work in non-farm jobs declared hazardous by the Secretary of Labor. Youths 14 and 15 years old may work outside school hours in various non-manufacturing, non-mining, non-hazardous jobs with certain work hours restrictions. Different rules apply in agricultural employment.

TIP CREDIT

Employers of "tipped employees" who meet certain conditions may claim a partial wage credit based on tips received by their employees. Employers must pay tipped employees a cash wage of at least \$2.13 per hour if they claim a tip credit against their minimum wage obligation. If an employee's tips combined with the employer's cash wage of at least \$2.13 per hour do not equal the minimum hourly wage, the employer must make up the difference.

PUMP AT WORK

The FLSA requires employers to provide reasonable break time for a nursing employee to express breast milk for their nursing child for one year after the child's birth each time the employee needs to express breast milk. Employers must provide a place, other than a bathroom, that is shielded from view and free from intrusion from coworkers and the public, which may be used by the employee to express breast milk.

ENFORCEMENT

The Department has authority to recover back wages and an equal amount in liquidated damages in instances of minimum wage, overtime, and other violations. The Department may litigate and/or recommend criminal prosecution. Employers may be assessed civil money penalties for each willful or repeated violation of the minimum wage or overtime pay provisions of the law. Civil money penalties may also be assessed for violations of the FLSA's child labor provisions. Heightened civil money penalties may be assessed for each child labor violation that results in the death or serious injury of any minor employee, and such assessments may be doubled when the violations are determined to be willful or repeated. The law also prohibits retaliating against or discharging workers who file a complaint or participate in any proceeding under the FLSA.

ADDITIONAL INFORMATION

- Certain occupations and establishments are exempt from the minimum wage, and/or overtime pay provisions. Certain narrow exemptions also apply to the pump at work requirements.
- Special provisions apply to workers in American Samoa, the Commonwealth of the Northern Mariana Islands, and the Commonwealth of Puerto Rico.
- Some state laws provide greater employee protections; employers must comply with both.
- Some employers incorrectly classify workers as "independent contractors" when they are
 actually employees under the FLSA. It is important to know the difference between the two
 because employees (unless exempt) are entitled to the FLSA's minimum wage and overtime
 pay protections and correctly classified independent contractors are not.
- Certain full-time students, student learners, apprentices, and workers with disabilities may be paid less than the minimum wage under special certificates issued by the Department of Labor.





WAGE AND HOUR DIVISION

DERECHOS DE LOS TRABAJADORES

BAJO LA LEY DE NORMAS JUSTAS DE TRABAJO (FLSA-siglas en inglés)

SALARIO MÍNIMO FEDERAL \$7.25 POR HORA

A PARTIR DEL 24 DE JULIO DE 2009

La ley exige que los empleadores exhiban este cartel donde sea visible por los empleados.

PAGO POR SOBRETIEMPO TRABAJO DE MENORES DE EDAD Por lo menos tiempo y medio (1½) de la tasa regular de pago por todas las horas trabajadas en exceso de 40 en una semana laboral.

El empleado tiene que tener por lo menos 16 años para trabajar en la mayoría de los trabajos no agrícolas y

CRÉDITO POR PROPINAS por lo menos 18 años para trabajar en los trabajos no agrícolas declarados peligrosos por la Secretaría de Trabajo. Los menores de 14 y 15 años pueden trabajar fuera del horario escolar en varias ocupaciones que no sean de manufactura, de minería, y que no sean peligrosas con ciertas restricciones al horario de trabajo. Se aplican distintos reglamentos al empleo agrícola.

Los empleadores de "empleados que reciben propinas" que cumplan con ciertas condiciones, pueden

reclamar un crédito de salario parcial basado en las propinas recibidas por sus empleados. Los empleadores les tienen que pagar a los empleados que reciben propinas un salario en efectivo de por lo menos \$2.13 por hora si ellos reclaman un crédito de propinas contra su obligación de pagar el salario mínimo. Si las propinas recibidas por el empleado combinadas con el salario en efectivo de por lo menos \$2.13 por hora del empleador no equivalen al salario mínimo por hora, el empleador tiene que compensar la diferencia.

MADRES LACTANTES

La FLSA exige que los empleadores le proporcionen un tiempo de descanso razonable a la empleada que sea madre lactante y que esté sujeta a los requisitos de sobretiempo de la FLSA, para que la empleada se extraiga leche manualmente para su niño lactante por un año después del nacimiento del niño, cada vez que dicha empleada tenga la necesidad de extraerse leche. A los empleadores también se les exige que proporcionen un lugar, que no sea un baño, protegido de la vista de los demás y libre de la intrusión de los compañeros de trabajo y del público, el cual pueda ser utilizado por la empleada para extraerse leche.

CUMPLIMIENTO

El Departamento tiene la autoridad de recuperar salarios retroactivos y una cantidad igual en daños y perjuicios en casos de incumplimientos con el salario mínimo, sobretiempo y otros incumplimientos. El Departamento puede litigar y/o recomendar un enjuiciamiento criminal. A los empleadores se les pueden imponer sanciones pecuniarias civiles por cada incumplimiento deliberado o repetido de las disposiciones de la ley del pago del salario mínimo o de sobretiempo. También se pueden imponer sanciones pecuniarias civiles por incumplimiento con las disposiciones de la FLSA sobre el trabajo de menores de edad. Además, se pueden imponer sanciones pecuniarias civiles incrementadas por cada incumplimiento con el trabajo de menores que resulte en la muerte o una lesión seria de un empleado menor de edad, y tales avaluaciones pueden duplicarse cuando se determina que los incumplimientos fueron deliberados o repetidos. La ley también prohíbe tomar represalias o despedir a los trabajadores que presenten una queja o que participen en cualquier proceso bajo la FLSA.

INFORMACIÓN ADICIONAL

- Ciertas ocupaciones y ciertos establecimientos están exentos de las disposiciones del salario mínimo, y/o de las disposiciones del pago de sobretiempo.
- Se aplican disposiciones especiales a trabajadores de Samoa Americana, del Estado Libre Asociado de las Islas Marianas del Norte y del Estado Libre Asociado de Puerto Rico.
- Algunas leyes estatales proporcionan protecciones más amplias a los trabajadores; los empleadores tienen que cumplir con ambas.
- Algunos empleadores clasifican incorrectamente a sus trabajadores como "contratistas independientes" cuando en realidad son empleados según la FLSA. Es importante conocer la diferencia entre los dos porque los empleados (a menos que estén exentos) tienen derecho a las protecciones del salario mínimo y del pago de sobretiempo bajo la FLSA y los contratistas correctamente clasificados como independientes no lo tienen.
- A ciertos estudiantes de tiempo completo, estudiantes alumnos, aprendices, y trabajadores con discapacidades se les puede pagar menos que el salario mínimo bajo certificados especiales expedidos por el Departamento de Trabajo.



DIVISIÓN DE HORAS Y SALARIOS

DEPARTAMENTO DE TRABAJO DE LOS EE.UU.

EMPLOYEE RIGHTS

FOR WORKERS WITH DISABILITIES PAID AT SUBMINIMUM WAGES

This establishment has a certificate authorizing the payment of subminimum wages to workers who are disabled for the work they are performing. Authority to pay subminimum wages to workers with disabilities generally applies to work covered by the Fair Labor Standards Act (FLSA), McNamara-O'Hara Service Contract Act (SCA), and/or Walsh-Healey Public Contracts Act (PCA). Such subminimum wages are referred to as "commensurate wage rates" and are less than the basic hourly rates stated in an SCA wage determination and/or less than the FLSA minimum wage of \$7.25 per hour. A "commensurate wage rate" is based on the worker's individual productivity, no matter how limited, in proportion to the wage and productivity of experienced workers who do not have disabilities that impact their productivity when performing essentially the same type, quality, and quantity of work in the geographic area from which the labor force of the community is drawn.

Employers shall make this poster available and display it where employees and the parents and guardians of workers with disabilities can readily see it.

WORKERS WITH DISABILITIES

Subminimum wages under section 14(c) are not applicable unless a worker's disability actually impairs the worker's earning or productive capacity for the work being performed. The fact that a worker may have a disability is not in and of itself sufficient to warrant the payment of a subminimum wage.

For purposes of payment of commensurate wage rates under a certificate, a worker with a disability is defined as: An individual whose earnings or productive capacity is impaired by a physical or mental disability, including those related to age or injury, for the work to be performed.

Disabilities which may affect productive capacity include an intellectual or developmental disability, psychiatric disability, a hearing or visual impairment, and certain other impairments. The following do not ordinarily affect productive capacity for purposes of paying commensurate wage rates: educational disabilities; chronic unemployment; receipt of welfare benefits; nonattendance at school; juvenile delinquency; and correctional parole or probation.

WORKER NOTIFICATION

Each worker with a disability and, where appropriate, the parent or guardian of such worker, shall be informed orally and in writing by the employer of the terms of the certificate under which such worker is employed.

KEY ELEMENTS OF COMMENSURATE WAGE RATES

- **Nondisabled worker standard**—The objective gauge (usually a time study of the production of workers who do not have disabilities that impair their productivity for the job) against which the productivity of a worker with a disability is measured.
- **Prevailing wage rate**—The wage paid to experienced workers who do not have disabilities that impair their productivity for the same or similar work and who are performing such work in the area. Most SCA contracts include a wage determination specifying the prevailing wage rates to be paid for SCA-covered work.
- Evaluation of the productivity of the worker with a disability—Documented measurement of the production of the worker with a disability (in terms of quantity and quality).

The wages of all workers paid commensurate wages must be reviewed, and adjusted if appropriate, at periodic intervals. At a minimum, the productivity of hourly-paid workers must be reevaluated at least every six months and a new prevailing wage survey must be conducted at least once every twelve months. In addition, prevailing wages must be reviewed, and adjusted as appropriate, whenever there is a change in the job or a change in the prevailing wage rate, such as when the applicable state or federal minimum wage is increased.

WIOA

The Workforce Innovation and Opportunity Act of 2014 (WIOA) amended the Rehabilitation Act by adding section 511, which places limitations on the payment of subminimum wages to individuals with disabilities by mandating the completion of certain requirements prior to and during the payment of a subminimum wage.

EXECUTIVE ORDER 13658

Executive Order 13658, Establishing a Minimum Wage for Contractors, established a minimum wage that generally must be paid to workers performing on or in connection with a covered contract with the Federal Government. Workers covered by this Executive Order and due the full Executive Order minimum wage include workers with disabilities whose wages are calculated pursuant to certificates issued under section 14(c) of the FLSA.

FRINGE BENEFITS

Neither the FLSA nor the PCA have provisions requiring vacation, holiday, or sick pay nor other fringe benefits such as health insurance or pension plans. SCA wage determinations may require such fringe benefit payments (or a cash equivalent). Workers paid under a certificate authorizing commensurate wage rates must receive the full fringe benefits listed on the SCA wage determination.

OVERTIME

Generally, if a worker is performing work subject to the FLSA, SCA, and/or PCA, that worker must be paid at least 1 1/2 times their regular rate of pay for all hours worked over 40 in a workweek.

CHILD LABOR

Minors younger than 18 years of age must be employed in accordance with the child labor provisions of the FLSA. No persons under 16 years of age may be employed in manufacturing or on a PCA contract.

PETITION PROCESS

Workers with disabilities paid at subminimum wages may petition the Administrator of the Wage and Hour Division of the Department of Labor for a review of their wage rates by an Administrative Law Judge. No particular form of petition is required, except that it must be signed by the worker with a disability or his or her parent or guardian and should contain the name and address of the employer. Petitions should be mailed to: Administrator, Wage and Hour Division, U.S. Department of Labor, Room S-3502, 200 Constitution Avenue NW, Washington, D.C. 20210.





DERECHOS DE EMPLEADOS

PARA TRABAJADORES CON DISCAPACIDADES QUE PERCIBEN UN SALARIO INFERIOR AL MÍNIMO

Este establecimiento cuenta con un certificado que autoriza el pago de salarios inferiores al mínimo a trabajadores discapacitados por el trabajo que realizan. La autorización para pagar salarios inferiores al mínimo a trabajadores con discapacidades por lo general se aplica a trabajo regido por la Ley de Normas Justas de Trabajo (FLSA, por sus siglas en inglés), la Ley de Contratos por Servicios McNamara-0-Hara (SCA, por sus siglas en inglés) y/o por la Ley Walsh-Healey Sobre Contratos Públicos (PCA, por sus siglas en inglés). Tales salarios inferiores al mínimo se conocen como "tasas salariales conmensurables" y son inferiores a las tasas básicas por hora establecidas en la determinación de salarios de la SCA y/o inferiores al salario mínimo de \$7.25 por hora según la FLSA. Una "tasa salarial conmensurable" se basa en la productividad individual del trabajador, no importa cuán limitada sea, en proporción al salario y a la productividad de los trabajadores experimentados que no tienen discapacidades que impactan su productividad cuando realizan esencialmente el mismo tipo, calidad y cantidad de trabajo en el área geográfica de la que proviene la fuerza laboral de la comunidad.

> Los empleadores deben hacer disponible y exhibir este cartel en un lugar donde los empleados y los padres y tutores de los trabajadores con discapacidades lo puedan ver claramente.

TRABAJADORES CON **DISCAPACIDADES**

Los salarios inferiores al salario mínimo según la sección 14(c) no se aplican a menos que la discapacidad del trabajador realmente perjudique sus ingresos o su capacidad productiva para el trabajo que realiza. El hecho de que el trabajador pueda tener una discapacidad no es en sí suficiente para justificar el pago de un salario inferior al mínimo.

Para efectos de las tasas salariales conmensurables según un certificado, un trabajador con una discapacidad se define como: Una persona cuyos ingresos o capacidad productiva se ve afectada por una discapacidad física o mental, incluidas aquellas relacionadas con la edad o las lesiones, para que se realice el trabajo.

Las discapacidades que pueden afectar la capacidad productiva incluyen una discapacidad intelectual o de desarrollo, una discapacidad psiquiátrica, una discapacidad auditiva o visual, y algunas otras discapacidades. Lo siguiente normalmente no afecta la capacidad productiva con el propósito de pagar tasas de salarios conmensurables: discapacidades educativas, desempleo crónico, recibo de beneficios sociales, falta de asistencia a la escuela, delincuencia juvenil y libertad condicional o bajo palabra.

NOTIFICACIÓN AL TRABAJADOR

El empleador debe informar oralmente y por escrito a cada trabajador con una discapacidad y, cuando corresponda, al padre o tutor de dicho trabajador, sobre los términos del certificado según el cual dicho trabajador está empleado.

ELEMENTOS CLAVES DE LAS TASAS DE SALARIO **CONMENSURABLE**

- Norma de trabajadores no discapacitados El indicador objetivo (generalmente un estudio del tiempo de la producción de trabajadores que no tienen discapacidades que perjudiquen su productividad para el trabajo) contra el cual se mide la productividad de un trabajador con una discapacidad.
- Tasa de salario prevaleciente El salario que se paga a trabajadores experimentados que no tienen discapacidades que perjudiquen su productividad por el mismo trabajo o trabajo similar y que realizan tal trabajo en el área. La mayor parte de los contratos SCA incluye una determinación de salario que especifica las tasas del salario prevaleciente que se tiene que pagar por el trabajo sujeto a SCA.
- Evaluación de la productividad del trabajador con una discapacidad Medida documentada de la producción del trabajador con discapacidad (en términos de cantidad y calidad).

Los salarios de todos los trabajadores que perciben salarios conmensurables tienen que ser revisados, y ajustados si corresponde, en intervalos periódicos. Como mínimo, la productividad de los trabajadores asalariados por hora tiene que reevaluarse al menos cada seis meses y tiene que realizarse un estudio nuevo de salarios prevalecientes al menos una vez cada doce meses. Además, se tienen que revisar, y ajustar según corresponda, los salarios prevalecientes siempre que haya un cambio en el trabajo o en la tasa del salario prevaleciente, tal como cuando se incrementa el salario mínimo aplicable estatal o federal.

WIOA

La Ley de Innovación y Oportunidades Laborales de 2014 (WIOA, por sus siglas en inglés) enmendó la Ley de Rehabilitación al agregar la sección 511, la cual impone limitaciones en el pago de salarios inferiores a los mínimos a las personas con discapacidades al exigir el cumplimiento de ciertos requisitos antes y durante el pago de un salario inferior al mínimo.

ORDEN EJECUTIVA 13658

La Orden Ejecutiva 13658, que establece un salario mínimo para contratistas, estableció un salario mínimo que generalmente tiene que pagarse a los trabajadores que cumplen un contrato o en conexión con un contrato sujeto al Gobierno Federal. Los trabajadores sujetos a esta Orden Ejecutiva y a los que se les debe el salario mínimo completo de la Orden Ejecutiva incluyen a los trabajadores con discapacidades cuyos salarios se calculan conforme a los certificados emitidos según la sección 14(c) de la FLSA.

BENEFICIOS COMPLEMENTARIOS

Ni la FLSA ni la PCA tienen disposiciones que requieran vacaciones, días festivos, o paga por enfermedad, ni otros beneficios complementarios como seguro de salud o planes de pensión. Las determinaciones de salario de SCA pueden requerir pagos de dicho beneficio complementario (o un equivalente en efectivo). Los trabajadores a los cuales se les paga según un certificado que autoriza tasas salariales conmensurables tienen que recibir enteramente los beneficios complementarios adicionales enumerados en la determinación de salario de SCA.

SOBRETIEMPO

En general, si un trabajador se encuentra realizando un trabajo sujeto a la FLSA, SCA y/o PCA, se le tiene que pagar a ese trabajador tiempo y medio, es decir, 1 1/2 de su tasa regular de pago por todas las horas trabajadas después de las 40 horas en una semana laboral.

TRABAJO DE MENORES DE EDAD

Los menores de edad de menos de 18 años tienen que ser empleados de acuerdo con las disposiciones federales para el trabajo de menores de edad de la FLSA. Ninguna persona menor de 16 años de edad puede ser empleada en la manufactura o en un contrato de la PCA.

PROCESO DE SOLICITUD

Los trabajadores con discapacidades a los que se les paga salarios inferiores al salario mínimo pueden solicitarle al Administrador de la División de Horas y Salarios del Departamento de Trabajo que un Juez de Derecho Administrativo haga una revisión de las tasas de sus salarios. No se requiere ningún formulario particular de solicitud, excepto que tiene que ser firmado por el trabajador con una discapacidad o su padre o tutor y tiene que contener el nombre y la dirección del empleador. Las solicitudes se pueden enviar por correo a: Administrator, Wage and Hour Division, U.S. Department of Labor, Room S-3502, 200 Constitution Avenue NW, Washington, DC 20210.





TENNESSEE LAW PROHIBITS DISCRIMINATION IN EMPLOYMENT

IT IS ILLEGAL TO DISCRIMINATE AGAINST ANY PERSON BECAUSE OF RACE, COLOR, CREED, RELIGION, SEX, AGE, DISABILITY, OR NATIONAL ORIGIN IN RECRUITMENT, TRAINING, HIRING, DISCHARGE, PROMOTION, OR ANY CONDITION, TERM OR PRIVILEGE OF EMPLOYMENT.

If you feel that you have been discriminated against, contact the Tennessee Human Rights Commission.



LA LEY DE TENNESSEE PROHIBE LA DISCRIMINACIÓN EN EL EMPLEO

ES EN CONTRA DE LA LEY DISCRIMINAR EN CONTRA DE CUALQUIER PERSONA DEBIDO EN BASE A LA RAZA, COLOR, CREDO, RELIGIÓN, SEXO, EDAD, INCAPACIDAD U ORÍGEN EN EL SELECCIÓN, ENTRENAMIENTO, EMPLEO, AL DESPEDIR, PROMOVER O CUALQUIER CONDICIÓN, TÉRMINO O PRIVILEGIO DE EMPLEO.

Si usted cree que ha sido víctima de discriminación, comuníquese con la Comisión de Derechos Humanos de Tennessee.

CONTACT US/PARA MAS INFORMACIÓN:

TENNESSEE HUMAN RIGHTS COMMISSION

WILLIAM R. SNODGRASS TENNESSEE TOWER
312 ROSA L. PARKS AVENUE
23RD FLOOR
NASHVILLE. TENNESSEE 37243-1102

PHONE: (615) 741-5825 OR 1-800-251-3589 ESPAÑOL: 1-866-856-1252 WWW.TN.GOV/HUMANRIGHTS